
HP ProDesk 4 Mini G1i Desktop AI PC

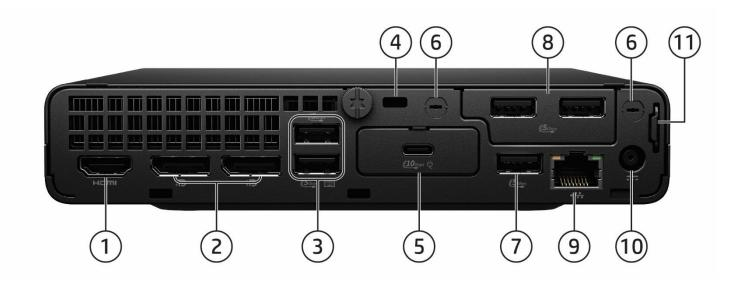


- 1. Type-C[®] SuperSpeed USB 20Gbps signaling rate port (charge support up to 5V/3A)
- 2. Type-A SuperSpeed USB 10Gbps signaling rate port
- 3. Type-A SuperSpeed USB 10Gbps signaling rate port
- 4. Combo Audio Jack with CTIA and OMTP and headset support
- 5. Dual-state power button
- 6. SSD activity light

Not shown

(3) M.2 (1 as M.2 2230 socket for WLAN/Bluetooth® and 2 as M.2 2280 socket for storage)

HP ProDesk 4 Mini G1i Desktop AI PC



- 1. HDMI 2.1TMDS 6Gbps
- 2. 2x Dual Mode DisplayPort™ 2.1 HBR3 (DP++)
- 3. 2x Type-A SuperSpeed USB 5Gbps signaling rate port (Supporting wake from S4/S5 with keyboard/mouse connected and enabled in BIOS)
- Standard cable lock slot (10 mm)
- 5. Flex Port 1, choice of:
 - DisplayPort™2.1
- VGA
- HDMI 2.1
- Serial¹
- Type-C[®] SuperSpeed USB 10Gbps signaling rate port w/ DisplayPort™ Alt mode and power intake via Type-C[®] Power Delivery up to 100W (shown in the image)
- Dual Type A SuperSpeed USB 5Gbps signaling rate port

- 6. External WLAN antenna opening²
- 7. Type-A SuperSpeed USB 5Gbps signaling rate port
- 8. Flex Port 22, choice of:
 - Serial
 - Dual Type-A SuperSpeed USB 5Gbps signaling rate port (shown in the image)
- 9. RJ45 network connector
- 10. Power connector
- 11. Retractable Padlock loop

Not shown

Slots

- (1) Internal M.2 2230 connector for WLAN
- (2) Internal M.2 SSD storage 2280 connector

Mounting

Support for


- Dual VESA Sleeve V4 Standalone
- -Quick Release Bracket
- B200/B300/B500/B550/B560/B600 Mounting bracket
- Integrated Work Center Stand
- HP Single Monitor Arm

- 1. Sold separately or as an optional feature.
- 2. Must be configured at time of purchase.

NOTE: SPO (Single Power On) feature only available when system configured with Type-C flex module at the time of purchase.



HP ProDesk 4 SFF G1i Desktop AI PC

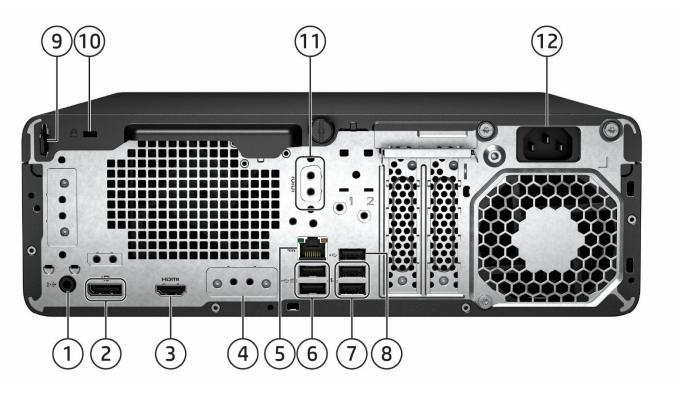


- 1. Slim optical drive (optional)
- 2. (1) Type-C® SuperSpeed USB 10Gbps signaling rate port
- 3. (3) Type-A SuperSpeed USB 10Gbps signaling rate port
- 4. Combo Audio Jack with CTIA and OMTP and headset support
- 5. Dual-state power button
- 6. Hard drive activity light

Not shown

- (1) PCI Express Gen4 x16
- (1) PCI Express Gen4 x1
- (3) M.2 (1 as M.2 2230 socket for WLAN/Bluetooth®1 and 2 as M.2 2280 socket for storage)
- 1. Must be configured at time of purchase.

HP ProDesk 4 SFF G1i Desktop AI PC



- 1. Audio line-in/line-out connector
- 2. (1) DisplayPort™ 2.1 HBR3 (DP++)
- 3. (1) HDMI 2.1
- 4. Flex Port, choice of:
 - Serial
- VGA
- HDMI 2.1
- DisplayPort™2.1
- Dual Type-A SuperSpeed USB 5Gbps signaling rate
- Type-C[®] SuperSpeed USB 10Gbps signaling rate with DisplayPort™ Alt mode
- 5. RJ45 network connector
- 6. (2) Type-A Hi-Speed USB 480Mbps signaling rate port (Supporting wake from S4/S5 with keyboard/mouse connected and enabled in BIOS)

- 7. (2) Type-A SuperSpeed USB 5Gbps signaling rate port
- 8. (1) Type-A Hi-Speed USB 480Mbps
- 9. Padlock loop
- 10. Standard cable lock slot
- 11. Serial Port (optional)
- 12. Power cord connector

Not shown

Ports

Optional 4 Serial Port PCIe Card¹ (1 to 4 serial port dongle) Optional Parallel port¹


1. Each of the legacy options will occupy one rear slot.

Bays

- (1) 9.5mm internal optical drive bay
- (1) 3.5" internal storage drive bay



HP ProDesk 4 Tower G1i / G1i E Desktop AI PC



- 1. Slim optical drive (optional)
- 2. Hard drive activity light
- 3. Dual-state power button

- 4. Combo Audio Jack with CTIA and OMTP headset support
- 5. (3) Type-A SuperSpeed USB 10Gbps signaling rate port
- 6. (1) Type C SuperSpeed USB 10Gbps (charge support 15W)

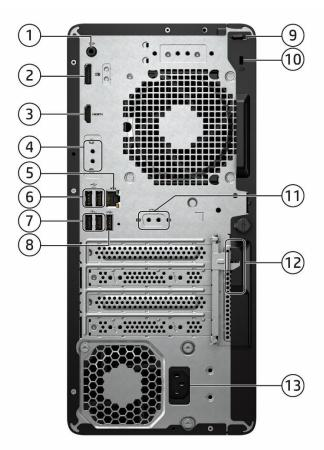
Not shown

- (1) PCI Express x16
- (2) PCI Express 3.0 x1
- (3) M.2 (1 as M.2 2230 socket for WLAN/Bluetooth®/storage¹ and 2 as M.2 2280 socket for storage)

1. Optional



HP ProDesk 4 Tower G1i / G1i E Desktop AI PC



- 1. Audio line-in/line-out connector
- 2. DisplayPort™ 2.1 HBR3
- 3. HDMI 2.1
- 4. Flex Port, choice of:
 - DisplayPort™2.1
- VGA
- HDMI 2.1
- Serial
- Dual Type-A SuperSpeed USB 5Gbps signaling rate
- Type-C[®] SuperSpeed USB 10Gbps signaling rate with DisplayPort™ Alt mode)
- 5. RJ45 network connector

- (2) Type-A Hi-Speed USB 480Mbps signaling rate (Supporting wake from S4/S5 with keyboard/mouse connected and enabled in BIOS)
- 7. (2) Type-A SuperSpeed USB 5Gbps signaling rate port
- 8. (1) Type-A Hi-Speed USB 480Mbps signaling rate
- 9. Padlock loop
- 10. Standard cable lock slot
- 11. Optional Serial port (shown here not installed)
- 12. Integrated keyboard/mouse wire hoop
- 13. Power cord connector

Not shown

Ports

Optional 4 Serial Port PCIe Card¹ (1 to 4 serial port dongle)
Optional Parallel port¹

1. Each of the legacy options will occupy one rear slot

Bay

- (1) 9.5mm internal optical drive bay
- (2) 3.5" internal storage drive bay



HP ProStudio 4 All-in-One G1i 23.8 Desktop AI PC (Touch/Non-Touch)

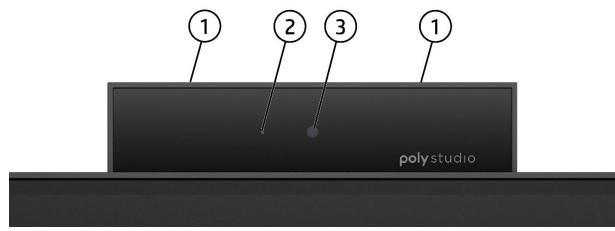


- 1. Pull-up webcam (optional)
- 2. Speakers
- 3. Type-C SuperSpeed USB 10 Gbps signaling rate port (charge support 15W)
- 4. Combo Audio Jack with CTIA and OMTP headset support
- 5. Type-A SuperSpeed USB 10 Gbps signaling rate port
- 6. Power Activity Light
- 7. Power Button

HP ProStudio 4 All-in-One G1i 23.8 Desktop AI PC

(Touch/Non-Touch)

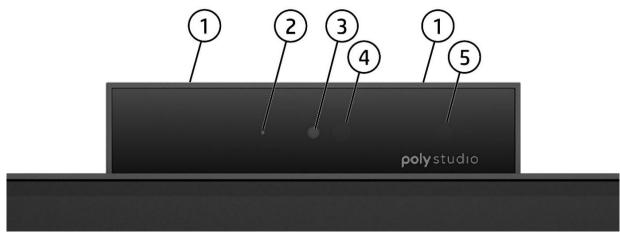
5MP webcam



- 1. Dual microphones
- 2. Webcam light

3. 5MP webcam

5MP HDR webcam with IR Sensor + + ISP Sensor



- 1. Dual microphones
- 2. Webcam light
- 3. 5MP/ISP webcam

- 4. IR sensor
- 5. IR light

HP ProStudio 4 All-in-One G1i 23.8 Desktop AI PC (Touch & Non-Touch)



- 1. Pull-up Camera (Optional)
- 2. OSD
- 3. Flex Port, choice of:
 - HDMI 2.1
- Serial Port
- DisplayPort™ 1.4
- Dual Type-A Superspeed USB 5Gbps signaling rate port
- Type-C SuperSpeed USB 10Gbps signaling rate port with DisplayPort alt mode

- 4. HDMI-in 1.4
- 5. HDMI-out 2.1
- 6. Type-C SuperSpeed USB 10 Gbps signaling rate port
- 7. RJ-45 network connector
- 8. Type-A SuperSpeed USB 10 Gbps signaling rate port
- 9. (2) Type-A SuperSpeed USB 5 Gbps signaling rate port (supporting wake from S4/S5) with Keyboard/Mouse connected and enabled in BIOS
- 10. Power cord connector
- 11. Standard Cable Lock Slot

1. Availability may vary by country



Standard Features and Configurable Components (availability may vary by country)

PRODUCT NAME

HP ProDesk 4 Mini G1i Desktop AI PC HP ProDesk 4 SFF G1i Desktop AI PC HP ProDesk 4 Tower G1i Desktop AI PC HP ProDesk 4 Tower G1i E Desktop AI PC HP ProStudio 4 All-in-One G1i 23.8-inch Desktop AI PC

OPERATING SYSTEM

Preinstalled Windows 11 Pro¹

Windows 11 Pro Education¹

Windows 11 Home - HP recommends Windows 11 Pro for business1

Windows 11 Home Single Language - HP recommends Windows 11 Pro for business1

Windows 11 Pro (Windows 11 Enterprise or Windows 10 Enterprise available with a Volume Licensing

Agreement)¹ FreeDOS

1. Not all features are available in all editions or versions of Windows. Systems may require upgraded and/or separately purchased hardware, drivers, software or BIOS update to take full advantage of Windows functionality. Windows is automatically updated and enabled. High speed internet and Microsoft account required. ISP fees apply and additional requirements may apply over time for updates. See http://www.windows.com.

CHIPSET

	<u>Mini</u>	<u>SFF</u>	<u>TWR</u>	<u>AiO</u>
Intel® Q870	Х	Х	Х	Х



Standard Features and Configurable Components (availability may vary by country)

PROCESSORS

Intel® Core Ultra Processor	<u>Mini</u>	<u>SFF</u>	<u>TWR</u>	<u>AiO</u>
Intel® Core™ Ultra 7-265 Processor with Intel® UHD Graphics 4Xe (2.4GHz, up to 5.3GHz with Intel® Turbo Boost¹ Max Technology, 30MB L3 Cache, 20 Cores, 20 Threads) 65W, Supports Intel® vPro® Technology²		V	V	V
Intel® Core™ Ultra 7-265T Processor with Intel® UHD Graphics 4X° (1.5GHz, up to 5.3GHz with Intel® Turbo Boost¹ Max Technology, 30MB L3 Cache, 20 Cores, 20 Threads) 35W, Supports Intel® vPro® Technology²	V			V
	Г	lir	Ī	1
Intel® Core™ Ultra 5-245 Processor with Intel® UHD Graphics 4Xe (3.5GHz, up to 5.1GHz, 24MB L3 Cache, 14 Cores, 14 Threads) 65W, Supports Intel® vPro® Technology²		V	V	V
Intel® Core™ Ultra 5-245T Processor with Intel® UHD Graphics 4Xe (2.2GHz, up to 5.1GHz, 24MB L3 Cache, 14 Cores, 14 Threads) 35W, Supports Intel® vPro® Technology²	v			v
Intel® Core™ Ultra 5-235 Processor with Intel® UHD Graphics 3Xe (3.4GHz, up to 5GHz, 24MB L3 Cache, 14 Cores, 14 Threads) 65W, Supports Intel® vPro® Technology²		v	v	v
Intel® Core™ Ultra 5-235T Processor with Intel® UHD Graphics 3X° (2.2GHz, up to 5GHz, 24MB L3 Cache, 14 Cores, 14 Threads) 35W, Supports Intel® vPro® Technology²	V			v
			1	
Intel® Core™ Ultra 5-225 Processor with Intel® UHD Graphics 2Xe (3.3GHz, up to 4.9GHz, 20MB L3 Cache, 10 Cores, 10 Threads) 65W,		v	v	v
Intel® Core™ Ultra 5-225T Processor with Intel® UHD Graphics 2Xe (2.5GHz, up to 4.9GHz, 20MB L3 Cache, 10 Cores, 10 Threads) 35W,	V			V

^{1.} Intel® Turbo Boost technology requires a PC with a processor with Intel® Turbo Boost capability. Intel® Turbo Boost performance varies depending on hardware, software and overall system configuration. See www.intel.com/technology/turboboost for more information.

2. Intel vPro® requires Windows 10 Pro 64 bit or higher, a vPro supported processor, vPro enabled chipset, vPro enabled wired LAN and/or Wi-Fi 6E WLAN and TPM 2.0. Some functionality requires additional 3rd party software in order to run. Features of vPro® Essentials and Enterprise vary. See http://intel.com/vpro.

NOTE: All processors are embedded with 13 TOPs NPU.



Standard Features and Configurable Components (availability may vary by country)

GRAPHICS

Integrated Graphics	<u>Mini</u>	<u>SFF</u>	<u>TWR</u>	<u>AiO</u>
Intel® UHD Graphics 4X ^{e1}	Х	X	X	Х
Intel® UHD Graphics 3X ^{e1}	Х	X	X	X
Intel® UHD Graphics 2X ^{e1}	X	X	X	X

Optional Discrete Graphics Solutions	<u>Mini</u>	<u>SFF</u>	<u>TWR</u>	<u>AiO</u>
NVIDIA® GeForce® RTX 3050 8GB GDDR6 Graphics Card ²			Х	
NVIDIA® A400 4GB Graphics Card³		X	X	
NVIDIA® A1000 8GB Graphics Card³		Х		
Intel® Arc A380 6GB GDDR6 Graphics card³			Х	
AMD Radeon™ RX 6450M with 4 GB GDDR6 Graphics				Х
AMD Radeon™ RX 6300 2GB GDDR6 Graphics card³		Х	Х	

- 1. Xe is Intel LPG Graphics Architecture, one Xe-core represents 16EU.
- 2. Only available with 400W power supply.
- 3. Not available with 180W power supply.
- 4. Supports up to 3 external monitors when configured with a flex video port option on AiO.
- 5. Support up to 7 displays via native video ports, a configurable Flex IO port and a discrete graphics on TWR & SFF.
- 6. Support up to 4 displays via native video ports and configurable Flex IO ports on Mini.

Adapters and Cables	<u>Mini</u>	<u>SFF</u>	<u>TWR</u>	<u>AiO</u>
HP DisplayPort™ Cable	Х	Х	Х	X
HP DisplayPort™ to DVI-D Adapter		Х	Х	X
HP DisplayPort™ to VGA Adapter	X	X	X	X
50cm USB-C Cable (100W power delivery)	Х			

STORAGE

NOTE: Starting from November 1st, 2023, all shipments will require Windows to be installed when selecting a SSD. HDD can only be configured as additional data drives and not as the boot drive.

3.5 inch SATA Hard Disk Drives (HDD)	<u>Mini</u>	<u>SFF</u>	<u>TWR</u>	<u>AiO</u>
1TB* 7200RPM SATA HDD		X	X	
2TB* 7200RPM SATA HDD		Х	X	

M.2 PCIe NMVe Solid State Drives (SSD)	<u>Mini</u>	<u>SFF</u>	<u>TWR</u>	<u>AiO</u>
256GB M.2 2280 PCIe NVMe SSD	Х	X	X	X
512GB M.2 2280 PCIe NVMe SSD	X	X	X	X
1TB M.2 2280 PCIe NVMe SSD	Х	X	X	X
512GB M.2 2280 PCIe NVMe Three Layer Cell SSD	X	X	X	X
1TB M.2 2280 PCIe NVMe Three Layer Cell SSD	Х	X	X	X
2TB M.2 2280 PCIe NVMe Three Layer Cell SSD	X	X	X	X



Standard Features and Configurable Components (availability may vary by country)

512GB M.2 2280 PCIe NVMe Self Encrypted OPAL2 Three Layer Cell SSD	X	X	Х	X
256GB M.2 2280 PCIe OPAL2 NVMe SSD	Х	Х	Х	Х

NOTE*: For hard drives and solid state drives, GB = 1 billion bytes. TB = 1 trillion bytes. Actual formatted capacity is less. Up to 36 GB (for Windows) of system disk is reserved for the system recovery software.

NOTE**: Storage DriveLock does not work with Self Encrypting or Optane based storage.

Optical Disc Drives	<u> </u>	<u> Mini</u>	<u>SFF</u>	<u>TWR</u>	<u>AiO</u>
HP 9.5mm Slim DVD-ROM Drive ¹			X	Х	X
HP 9.5mm Slim DVD Writer Drive			X	Х	X

^{1.} HD-DVD disks cannot be played on this drive. No support for DVD-RAM. Actual speeds may vary. Don't copy copyright-protected materials. Double Layer discs can store more data than single layer discs. Discs burned with this drive may not be compatible with many existing single-layer DVD drives and players.

MEMORY

	<u>Mini</u>	<u>SFF</u>	<u>TWR</u>	<u>AiO</u>
DDR5-5600 (Transfer rates up to 5600 MT/s), Max 64 GB, 2 U-DIMM		X		
DDR5-5600 (Transfer rates up to 5600 MT/s), Max 64 GB, 4 U-DIMM			X	
DDR5-5600 (Transfer rates up to 5600 MT/s), Max 64 GB, 2 SO-DIMM	Х			x

emory Configuration	<u>M</u>	<u>lini</u>	<u>SFF</u>	<u>TWR</u>	<u>AiO</u>
8GB (8GB x 1)		X	Х	X	X
16GB (8GB x 2)		X	Х	Х	Х
16GB (16GB x 1)		X	X	X	X
32GB (16GB x 2)		X	Х	Х	Х
32GB (32GB x 1)		X	Х	Х	Х
64GB (32GB x 2)		X	Х	Х	X
32GB (8GB x 4)				Х	
64GB (16GB x 4)				Х	

^{*}NOTE: Memory modules support data transfer rates up to 5600 MT/s; system speed should follow Intel's design guideline. Actual data rate is determined by the system configuration.



^{*}NOTE: System architecture design is 2 DIMMS per channel and the population starts from the furthest memory slot from the processor.

^{*}NOTE: Symmetric configurations are required for the 2 DIMMs within the same memory channel.

^{*}NOTE: To achieve optimal memory speed, HP strongly recommends using identical memory modules (e.g., same capacity, same part number and from the same supplier within the same memory channel

^{*}NOTE: All memory slots are customer accessible / upgradeable.

Standard Features and Configurable Components (availability may vary by country)

NETWORKING/COMMUNICATIONS

Etherr	net (RJ-45)	<u>Mini</u>	<u>SFF</u>	<u>TWR</u>	<u>AiO</u>
Ir	ntel® I219-LM 1 Gigabit Network Connection LOM (vPro®)	X	X	X	X
Ir	ntel I226-T1 2.5GbE Ethernet Network Adapter		X	X	

Wireless

Intel® Wi-Fi 6E¹ AX211 + Bluetooth® 5.3 wireless card (802.11AX 2x2 vPro®, supporting gigabit data rate²)	X	X	Х	X
Intel® Wi-Fi 6E¹ AX211 + Bluetooth® 5.3 wireless card (802.11AX 2x2 non-vPro®, supporting gigabit data rate²)	X	X	X	Х
Realtek RTL8852BE-VT 802.11ax 2x2 Wi-Fi 6 + Bluetooth® 5.4 Wireless Card (802.11ax 2x2, supporting gigabit data rate)	X	X	Х	X
Realtek RTL8852CE 802.11ax 2x2 Wi-Fi 6E + Bluetooth® 5.3 Wireless Card (802.11ax 2x2, supporting gigabit data rate)	X	Х	х	

^{1.} Wi-Fi 6E requires a Wi-Fi 6E router, sold separately, to function in the 6GHz band. Availability of public wireless access points limited. Wi-Fi 6E is backwards compatible with prior 802.11 specs. And available in countries where Wi-Fi 6E is supported. Wi-Fi 6E is designed to support gigabit data rate when transferring files between two devices connected to the same router. Requires a wireless router, sold separately, that supports 80MHz and higher channels.

NOTE: Usage of the 6GHz band relies on Windows 11 Operating System support.

KEYBOARDS AND POINTING DEVICES

Keyboards	<u>Mini</u>	<u>SFF</u>	<u>TWR</u>	<u> AiO</u>
HP Business Slim v2 Smart Card CCID USB Keyboard	X	Х	Х	Х
HP 125 v2 Antimicrobial Wired Keyboard (China Only)	X	X	Х	X
HP Wired Desktop 320K v2 Keyboard	X	X	Х	X
HP 725 Multi-Device Rechargeable Wireless Keyboard	X	X	Х	X
HP 125 v2 Wired Keyboard	X	X	Х	X

Keyboard & Mouse Combo

HP 725 Multi-Device Rechargeable Wireless Keyboard and Mouse Combo	X	X	X	X
The 725 Hatti Device Rechargeable Whetess Reyboard and House combo	^	^	^	^

NOTE: V2 keyboards contain copilot* shortcut key.

*Copilot in Windows requires Windows 11. Some features require an NPU. Timing of feature delivery and availability varies by market and device. Requires Microsoft account to log in. Where Microsoft in Windows is not available, the Copilot key will lead to the Bing search engine. Use of Recall requires customer authentication using Windows Hello Enhanced Sign in Security (ESS) which requires a fingerprint reader or facial recognition camera and may not be supported on all platforms. See http://aka.ms/WindowsAlFeatures.



^{2.} Wi-Fi 6 is designed to support gigabit data rate when transferring files between two devices connected to the same router. Requires a wireless router, sold separately, that supports 80MHz and higher channels.

Standard Features and Configurable Components (availability may vary by country)

Mouse

HP Wired Desktop 320M Mouse	X	Х	Х	X
HP 125 Wired Antimicrobial Mouse (China Only)	X	X	Х	X
HP 128 Wired Laser Mouse	X	X	X	X
HP 725 Multi-Device Rechargeable Wireless Mouse	X	X	X	X
HP 125 Wired Mouse	Х	Х	Х	Х

SECURITY

	<u>Mini</u>	<u>SFF</u>	<u>TWR</u>	<u>AiO</u>
TPM 2.0 (FW: 15.21) endpoint security controller (Infineon SLB9672/Nuvoton NPCT760HABYX) Common Criteria EAL4+ Certified. FIPS 140-2 Level 2 Certified.	X	Х	Х	х
Intrusion Sensor (Optional)		X	X	
Intrusion Sensor (integrated in the system board, can be enabled/disabled through BIOS)	х			х
Support for chassis cable lock devices	X (10 mm barrel or smaller)	x	х	х
Support for chassis padlocks devices	X	X	X	
Support for table lock				X
SATA port disablement (via BIOS)	X	X	X	
Serial, USB enable/disable (via BIOS)	X	X	X	X
Intel® Identify Protection Technology (IPT) ¹	X	X	Х	X
Removable media write/boot control	X	X	Х	X
Power-on password (via BIOS)	X	X	X	X
Setup password (via BIOS)	X	X	X	X

^{1.} Models configured with Intel® Core™ processors have the ability to utilize advanced security protection for online transactions. IPT, used in conjunction with participating web sites, provides double identity authentication by adding a hardware component in addition to the usual user name and password. IPT is initialized through an HP Client Security module



Standard Features and Configurable Components (availability may vary by country)

PORTS

Internal Slots and Ports	<u>Mini</u>	<u>SFF</u>	<u>TWR</u>	<u>AiO</u>
M.2 PCIe	(1) M.2 PCIe x1 2230 (for WLAN/ Bluetooth) (2) M.2 PCIe x4 2280 (for storage)	(1) M.2 PCIe x1 2230 (for WLAN/Bluetooth¹) (2) M.2 PCIe x4 2280 (for storage)	(2) M.2 PCle x4 2280	(1) M.2 PCIe x1 2230 (for WLAN) (2 M.2 PCIe x4 2280 (for storage)
PCI Express v3.0 x1			2	
PCI Express v4.0 x1		1		
PCI Express v4.0 x16		1	1	
SATA port		2	3	

NOTE: PCI slots for TWR are full height and SFF are low profile.

Bays	<u>Mini</u>	<u>SFF</u>	<u>TWR</u>	<u>AiO</u>
9.5mm Slim Optical Disc Drive (ODD)		1	1	
3.5" Internal Storage Drive ¹		1 ¹	2 ¹	

1. Must be configured at time of purchase

ndard User Accessible Ports	<u>Mini</u>	<u>SFF</u>	<u>TWR</u>	<u>AiO</u>
Type-A Hi-Speed USB 480Mbps signaling rate port		3 (rear)	3 (rear)	
Type-A SuperSpeed USB 5Gbps signaling rate port	3 (rear)	2 (rear)	2 (rear)	2 (rear)
Type-A SuperSpeed USB 10Gbps signaling rate port	2 (front)	3 (front)	3 (front)	1 (rear) 1 (down facing)
Type-C® SuperSpeed USB 10Gbps signaling rate port		1 (front)	1 (front)	1 (rear)
Type-C® SuperSpeed USB 20Gbps signaling rate port	1 (front)			1(down facing)
Video	2 DisplayPort™ 2.1 HBR3 (rear) 1 HDMI 2.1TMDS 6Gbps (rear)	1 DisplayPort™ 2.1 (rear) 1 HDMI 2.1 (rear)	1 DisplayPort™ 2.1 (rear) 1 HDMI 2.1 (rear)	1 HDMI-in (Rear) 1.4b 1 HDMI 2.1 (rear)
Audio	1 Combo Audio Jack with CTIA and headset support (front)	1 Combo Audio Jack with CTIA & OMTP and headset support (front) 1 Audio-Line- in/Line out (rear)	OMTP and headset	1 Combo Audio Jack with CTIA and OMTP headset support (down facing)
Network Interface	1 RJ45 (rear)	1 RJ45 (rear)	1 RJ45 (rear)	1 RJ45 (rear)



r Configurable Non-PCIe/PCI Slot User Accessible Ports					
xible Port 1, choice of one he following:	<u>Mini</u>	<u>SFF</u>	<u>TWR</u>	<u>AiO</u>	
Type-A USB	2 Type-A SuperSpeed USB 5Gbps signaling rate port	2 Type-A SuperSpeed USB 5Gbps signaling rate port	2 Type-A SuperSpeed USB 5Gbps signaling rate port (rear)	2 Type-A SuperSpeed USB 5Gbps signaling rate port (rear)	
Type-C [®] USB	1 SuperSpeed USB 10Gbps signaling rate port w/ DisplayPort™ Alt Mode and power intake via USB Type-C® Power Delivery up to 100W	1 SuperSpeed USB 10Gbps signaling rate port w/ DisplayPort™ Alt Mode	1 SuperSpeed USB 10Gbps signaling rate port w/ DisplayPort™ Alt Mode	1 SuperSpeed USB 10Gbps signaling rate port w/ DisplayPort™ Alt Mode	
Video	1 DisplayPort™ 2.1 <u>or</u> HDMI 2.1 <u>or</u> VGA	1 DisplayPort™ 2.1 HBR3 <u>or</u> HDMI 2.1 <u>or</u> VGA	1 DisplayPort™ 2.1 <u>or</u> HDMI 2.1 HBR3 <u>or</u> VGA	1 DisplayPort™ 1.4a <u>or</u> HDMI 2.1a or USB-C	
Serial (RS-232)	1	1	1	1	

(1) Flexible Port 2, choice of one of the following¹:	<u>Mini</u>	<u>SFF</u>	<u>TWR</u>	<u>AiO</u>
Dual Type-A SuperSpeed USB 5Gbps signaling rate port	1			
Serial (RS-232)	1			
2 nd External antenna	1			

^{1.} Must be configured at time of purchase



Standard Features and Configurable Components (availability may vary by country)

USB SPECIFICATION AND MARKETING NAME MAPPING TABLE

Marketing Name	Technical Terminology	
Hi-Speed USB 480Mbps signaling rate	USB 2.0	
SuperSpeed USB 5Gbps signaling rate	USB 3.2 Gen 1	
SuperSpeed USB 10Gbps signaling rate	USB 3.2 Gen 2	
SuperSpeed USB 20Gbps signaling rate	USB 3.2 Gen 2x2	



Standard Features and Configurable Components (availability may vary by country)

SOFTWARE COMPONENTS AND APPLICATIONS WITH WINDOWS

Software

Buy Microsoft Office 1 (sold separately)

Edge Customization

HP AI Companion (Only on Next Gen AI PC's)

HP Connection Optimizer

HP Desktop Support Utilities

HP Documentation

HP Hot Key Support

HP Notifications

HP PC Hardware Diagnostics UEFI

HP PC Hardware Diagnostics Windows

HP Privacy Settings

HP Services Scan²

HP Smart Support³

HP Setup Integrated 00BE

HP Support Assistant⁴

HSA Fusion for Commercial

HSA Telemetry for Commercial

myHP

Poly Lens⁵

Poly Camera Pro

Manageability Features

HP Client Catalog (download)6

HP Client Management Script Library (download)7

HP Cloud Recovery⁸

HP Connect for Microsoft Endpoint Manager9

HP Driver Packs (download)10

HP Image Assistant (download)11

HP Manageability Integration Kit (download)12

HP Patch Assistant (download)13

Security Features

HP Wolf Security for Business includes14:

HP Sure Admin¹⁵

HP Sure Click¹⁶

HP Sure Run¹⁷

HP Sure Sense¹⁸

HP Sure Recover¹⁹

HP Sure Start²⁰

HP Tamper Lock²¹

Secured-Core PC Enable

BIOS

Absolute Persistence Module²²

HP Bios Recovery

HP BIOS Update via Network

HP BIOSphere²³

HP Secure Erase²⁴

1. Microsoft 365 sold separately and requires Internet access for activation.



Standard Features and Configurable Components (availability may vary by country)

2. HP Services Scan is preinstalled and/or provided thru Windows Update and checks for service entitlement on each hardware device and downloads the HP Insights agent automatically. To disable this feature, please follow the instructions at

http://www.hpdaas.com/requirements. The HP Insights agent is a telemetry and analytics platform that provides critical data around devices and applications and is not sold as a standalone service. Select HP Workforce Solutions require an HP Insights agent for Windows, Mac, & Android, available for download at https://admin.hp.com/software. For full system requirements and services that require the agent, please visit https://admin.hp.com/requirements. The agent collects telemetry and analytics around devices and applications that integrate into the Workforce Experience platform and is not sold as a standalone service. Internet access with connection to the Workforce Experience platform is required. HP follows stringent GDPR privacy regulations, and the platform is ISO27001, ISO27701, ISO27017 and SOC2 Type2 certified for Information Security. Not available in China.

- 3. HP Smart Support automatically collects the telemetry necessary upon initial boot of the product to deliver device-level configuration data and health insights and is available preinstalled on select products, thru HP Factory Configuration Services; or it can be downloaded. For more information about how to enable HP Smart Support or for download, please visit http://www.hp.com/smart-support.
- 4. HP Support Assistant is available on Windows. For more information, please visit http://www.support.hp.com/help/hp-support-assistant 5. Poly Lens Desktop requires a Windows OS.
- 6. HP Client Catalog not preinstalled, however available for download at (https://www.hp.com/us-en/solutions/client-management-solutions.html).
- 7. HP Client Management Script Library (https://www.hp.com/us-en/solutions/client-management-solutions.html#tab=manageability-tools)
- 8. HP Cloud Recovery is available for Z by HP, HP Elite and Pro desktops and laptops PCs with Intel® or AMD processors and requires an open, wired network connection. Note: You must back up important files, data, photos, videos, etc. before use to avoid loss of data. Detail, please refer to: https://apps.microsoft.com/detail/9mtks9pr7r3n?hl=en-US&gl=US.
- 9. HP Connect for Microsoft Endpoint Manager is available from the Azure Market Place for HP Pro, Elite, Z and Point-of-Sale PCs managed with Microsoft Endpoint Manager. Subscription to Microsoft Endpoint Manager required and sold separately. Network connection required.
- 10. HP Driver Packs not preinstalled, however available for download at http://www.hp.com/go/clientmanagement.
- 11. HP Image Assistant not preinstalled, however available for download at (https://ftp.ext.hp.com/pub/caps-softpaq/cmit/HPIA.html),
- 12. HP Manageability Integration Kit can be downloaded from https://www.hp.com/us-en/solutions/client-management-solutions.html#tab=manageability-tools.
- 13. HP Patch Assistant available on select HP PCs with the HP Manageability Kit that are managed through Microsoft System Center Configuration Manager. HP Manageability Integration Kit can be downloaded from Client Management Solutions Overview HP® Official Site.
- 14. HP Wolf Security for Business requires Windows 10 or 11 Pro or higher, includes various HP security features and is available on HP Pro, Elite, RPOS and Workstation products. See product details for included security features.
- 15. HP Sure Admin requires HP G8 or newer platforms, Windows 10 or higher, HP BIOS, HP Manageability Kit or KMS Service from http://www.hp.com/go/clientmanagement and HP Sure Admin Local Access Authenticator smartphone app from the Android or Apple store 16. HP Sure Click requires Windows 10 Pro or higher or Enterprise. See https://bit.ly/2PrLT6A_SureClick for complete details.
- 17. HP Sure Run is available on select HP PCs and requires Windows 10 and higher.
- 18. HP Sure Sense is available on select HP PCs with Windows 10 Pro, Windows 10 Enterprise, Windows 11 Pro, or Windows 11 Enterprise OS.
- 19. HP Sure Recover is available on select HP PCs and requires Windows 10 or 11 and an open network connection. You must back up important files, data, photos, videos, etc. before using HP Sure Recover to avoid loss of data.
- 20. HP Sure Start is available on select HP PCs and requires Windows 10 and higher.
- 21. HP Tamper Lock can be Enabled/disabled by customers or IT administrator with administrator authority.
- Ensures that only authorized users can start up the PC or access the BIOS by requiring user authentication using a password prior to system start-up.
- 22. Absolute firmware module is shipped turned off and can only be activated with the purchase a license subscription and full activation of the software agent. License subscriptions can be purchased for terms ranging multiple years. Service is limited, check with Absolute for availability outside the U.S. Certain conditions apply. For full details visit: https://www.absolute.com/about/legal/agreements/absolute/.
- 23. HP BIOSphere features may vary depending on the platform and configuration.
- 24. HP Secure Erase implements the methods outlined in the National Institute of Standards and Technology Special Publication 800-88r "Clear" sanitation method. HP Secure Erase does not support platforms with Intel® Optane™.



Standard Features and Configurable Components (availability may vary by country)

UNIT ENVIRONMENT AND OPERATING CONDITIONS

General Unit Operating Guidelines

- Keep the computer away from excessive moisture, direct moisture and the extremes of heat and cold, to ensure that unit
 is operated within the specified operating range.
- Leave a 10.2 cm (4 in) clearance on all vented sides of the computer to permit the required airflow.
- Never restrict airflow into the computer by blocking any vents or air intakes.
- Do not stack computers on top of each other or place computers so near each other that they are subject to each other's re-circulated or preheated air.
- Occasionally clean the air vents on the front, back, and any other vented side of the computer. Lint, dust and other foreign matter can block the vents and limit the airflow.
- If the computer is to be operated within a separate enclosure, intake and exhaust ventilation must be provided on the enclosure, and the same operating guidelines listed above will still apply.

Temperature Range Operating: 5° to 35° C¹

Non-Operating for AiO: -20° to 60° C1

Non-Operating for MT/SFF/DM: -30° to 60° C1

Relative Humidity Operating: 10% to 90% (non-condensing at ambient)

Non-operating: 5% to 95% (non-condensing at ambient)

Maximum Altitude Operating: 5000m

(unpressurized) Non-operating: 50000ft (15240 m)

1. Operating temperature is de-rated 1.0 deg C per 300 m (1000 ft) to 3000 m (10,000 ft) above sea level, no direct sustained sunlight. Maximum rate of change is 10 deg C/Hr. The upper limit may be limited by the type and number of options installed.



Standard Features and Configurable Components (availability may vary by country)

ENVIRONMENTAL & INDUSTRY

HP ProDesk 4 Mini G1i Desktop Al PC

HP ProDesk 4 Mini G1i D	esktop AI PC		
Eco-Label Certifications & declarations	be labeled with one or more of the IT ECO declaration US ENERGY STAR® US Federal Energy Manage EPEAT® Climate+ register status in your country.* TCO Certified China Energy Conservation China State Environment Taiwan Green Mark Korea Eco-label Japan PC Green label Commission Regulation (gement Program (FEMP) red in the United States. See http:// on Program (CECP) ral Protection Administration (SEPA	/www.epeat.net for registration
		tration according to IEEE 1680.1-2 w.epeat.net for more information.	2018 EPEAT®. EPEAT® status
Sustainable Impact Specifications	Bottle used in the Speak At least 5% OP-EPS in place At least 55% of post-con 95% recycled plastic use 20% recycled metal usec 100% recycled Aluminum 100% Recycled Rare Earl Outside Box and corruga	estic parts of Enclosure sumer recycled plastic used in syst d in parts I in parts n used in thermal part th Elements (REE) used in speaker ted cushions are 100% sustainably on inside box is 100% sustainably	tem² v sourced and recyclable³
System Configuration	The configuration used for the En Desktop model is based on a Typi	ergy Consumption and Declared No cally Configured Desktop.	oise Emissions data for the
Energy Consumption (in accordance with US ENERGY STAR® test method)	115VAC, 60Hz	230VAC, 50Hz	100VAC, 60Hz
Normal Operation (Short idle)	10.73 W	11.64 W	10.40 W
Normal Operation (Long idle)	N/A	N/A	N/A
Sleep	4.40 W	4.24 W	4.39 W
Off	0.91 W	0.89 W	0.92 W
	HP computers marked with the ENER Protection Agency (EPA) ENERGY STA STAR® certified configurations, then of	for an ENERGY STAR® certified produc GY STAR® Logo are certified with the ap R® specifications for computers. If a m energy efficiency data listed is for a typ er supply, and a Microsoft Windows® o	opplicable U.S. Environmental odel family does not offer ENERGY oically configured PC featuring a



Heat Dissipation*	115	VAC, 60Hz	230VAC,	, 50Hz	100VAC, 50Hz
Normal Operation (Short idle)	3	7 BTU/hr	40 BTI	J/hr	36 BTU/hr
Normal Operation (Long idle)		N/A	N/A	4	N/A
Sleep	1	5 BTU/hr	15 BTI	J/hr	15 BTU/hr
Off	3.	1 BTU/hr	3 BTU	/hr	3.1 BTU/hr
	NOTE: Heat dissipation is calculated based on the measured watts, assuming the service level is attained for one hour.				the service level is attained for
Declared Noise Emissions	6 10				
(in accordance with		Sound Power			Sound Pressure
ISO 7779 and ISO 9296)		(L _{WAd} , bels)			(L _{pAm} , decibels)
Typically Configured – Idle		2.7			17
Fixed Disk – Random		2.7			17
writes		2.1			17
Longevity and upgrading	This product can be upgraded, possibly extending its useful life by several years. Upgradeable features and/or components contained in the product may include: • 2 SODIMM memory slots • Interchangeable M.2 PCIe NVME SSD & 2.5" SATA HDD				
	Spare parts are available throughout the warranty period and or for up to "5" years after the end of production.				
Batteries	This battery(s) in this product comply with EU Directive 2006/66/EC				
	Batteries used in the product do not contain: Mercury greater than 1ppm by weight Cadmium greater than 20ppm by weight Battery size: CR2032 (coin cell)				
Additional Information	 Battery type: Lithium This product is in compliance with the Restrictions of Hazardous Substances (RoHS) directive - 2011/65/EC. This HP product is designed to comply with the Waste Electrical and Electronic Equipment (WEEE) Directive – 2002/96/EC. This product is in compliance with California Proposition 65 (State of California; Safe Drinking Water and Toxic Enforcement Act of 1986). Plastics parts weighing over 25 grams used in the product are marked per ISO11469 and ISO1043. This product contains a minimum of 35% post-consumer recycled (PCR) plastic (by wt.); including 10% ITE-derived post-consumer recycled plastic.* This product is 95.1% recycle-able when properly disposed of at end of life. *Recycled plastic content percentage is based on the definition set in the IEEE 1680.1-2018 standard. 				
Packaging Materials	External:	PAPER/Paper			562 g
-Horizontalt design	Internal:	PAPER/Molded Pu	lp		79 g
J			lene low density - L	DPE	16 g
Packaging Materials	External:	PAPER/Paper			405 q
-Vertical design	Internal:	PAPER/Molded Pu	lp		74 g
			•	DPF	5 g
Material Usage	PLASTIC/Polyethylene low density - LDPE 5 g This product does not contain any of the following substances in excess of regulatory limits (refer to the HP General Specification for the Environment at http://www.hp.com/hpinfo/globalcitizenship/environment/pdf/gse.pdf):				



	• Asbestos
	Certain Azo Colorants
	Certain Brominated Flame Retardants — may not be used as flame retardants in plastics
	• Cadmium
	Chlorinated Hydrocarbons
	• Chlorinated Paraffins
	• Formaldehyde
	Halogenated Diphenyl Methanes Lead carbonates and sulfates
	Lead and Lead compounds
	Mercuric Oxide Batteries
	Nickel – finishes must not be used on the external surface designed to be frequently handled or
	carried by the user.
	Ozone Depleting Substances
	Polybrominated Biphenyls (PBBs)
	Polybrominated Biphenyl Ethers (PBBEs)
	Polybrominated Biphenyl Oxides (PBBOs)
	Polychlorinated Biphenyl (PCB)
	Polychlorinated Terphenyls (PCT)
	• Polyvinyl Chloride (PVC) — except for wires and cables, and certain retail packaging has been
	voluntarily removed from most applications.
	Radioactive Substances
	Tributyl Tin (TBT), Triphenyl Tin (TPT), Tributyl Tin Oxide (TBTO)
Packaging Usage	HP follows these guidelines to decrease the environmental impact of product packaging:
	Design packaging materials for ease of disassembly.
	Maximize the use of post-consumer recycled content materials in packaging materials.
	Use readily recyclable packaging materials such as paper and corrugated materials.
	Reduce size and weight of packages to improve transportation fuel efficiency.
	Plastic packaging materials are marked according to ISO 11469 and DIN 6120 standards.
End-of-life Management	HP Inc. offers end-of-life HP product return and recycling programs in many geographic areas. To
and Recycling	recycle your product, please go to: http://www.hp.com/go/reuse-recycle or contact your nearest HP
	sales office. Products returned to HP will be recycled, recovered or disposed of in a responsible
	manner.
	The EU WEEE directive (2002/95/EC) requires manufacturers to provide treatment information for
	each product type for use by treatment facilities. This information (product disassembly
	instructions) is posted on the Hewlett Packard web site at: http://www.hp.com/go/recyclers. These
	instructions may be used by recyclers and other WEEE treatment facilities as well as HP OEM
	customers who integrate and re-sell HP equipment.
	Global Citizenship Report
	http://www.hp.com/hpinfo/globalcitizenship/gcreport/index.html
	Eco-label certifications
	http://www8.hp.com/us/en/hp-information/environment/ecolabels.html
	ISO 14001 certificates:
	http://www.hp.com/hpinfo/globalcitizenship/environment/pdf/PC_GBU_Product_Design_ISO_14K_
	Certificate.pdf and http://www.hp.com/hpinfo/globalcitizenship/environment/pdf/cert.pdf
Footnotes	1. Percentage of ocean-bound plastic & PCR contained in each component varies by product.
	2. Recycled plastic content percentage is based on the definition set in the IEEE 1680.1-2018 standard.
	3. 100% outer box packaging and corrugated cushions made from sustainably sourced certified and recycled
	fibers. 4. Fiber cushions made from 100% recycled wood fiber and organic materials.
	5. Plastic cushions are made from >90% recycled plastic.
	The state of the s



Standard Features and Configurable Components (availability may vary by country)

HP ProDesk 4 SFF G1i Desktop AI PC

by country. Visit http://ww		018 EPEAT®. EPEAT® status
used in the speaker 95% recycled plastic use 20% recycled metal usec At least 60% of the total 100% Recycled Rare Earl Outside Box and corruga Molded Paper Pulp Cushi	nd plastic-PET Bottle in the fan and s d in parts d in parts post-consumer recycled plastic use th Elements (REE) in speaker ted cushions are 100% sustainably ion inside box is 100% sustainably s	ed in system sourced and recyclable
		ise Emissions data for the
115VAC, 60Hz	230VAC, 50Hz	100VAC, 60Hz
17.94 W	17.63 W	17.66 W
N/A	N/A	N/A
3.41 W	3.76 W	3.55 W
0.47 W	0.47 W	0.47 W
	95% recycled plastic use 20% recycled metal use At least 60% of the total 100% Recycled Rare Ear Outside Box and corruga Molded Paper Pulp Cush Bulk packaging available onfiguration used for the En op model is based on a Typi 115VAC, 60Hz 17.94 W N/A 3.41 W 0.47 W Energy efficiency data listed is mputers marked with the ENER ction Agency (EPA) ENERGY STA	95% recycled plastic used in parts 20% recycled metal used in parts At least 60% of the total post-consumer recycled plastic use 100% Recycled Rare Earth Elements (REE) in speaker Outside Box and corrugated cushions are 100% sustainably Molded Paper Pulp Cushion inside box is 100% sustainably s Bulk packaging available onfiguration used for the Energy Consumption and Declared No top model is based on a Typically Configured Desktop. 115VAC, 60Hz 230VAC, 50Hz 17.94 W 17.63 W N/A 3.41 W 3.76 W 0.47 W Energy efficiency data listed is for an ENERGY STAR® certified product inputers marked with the ENERGY STAR® Logo are certified with the ap tion Agency (EPA) ENERGY STAR® specifications for computers. If a mode certified configurations, then energy efficiency data listed is for a typic



Heat Dissipation*	115	VAC, 60Hz	230VAC, 50Hz	100VAC, 60Hz
Normal Operation (Short idle)	6	I BTU/hr	60 BTU/hr	60 BTU/hr
Normal Operation (Long idle)		N/A	N/A	N/A
Sleep	11	.7 BTU/hr	13 BTU/hr	12.1 BTU/hr
Off		6 BTU/hr	2 BTU/hr	1.6 BTU/hr
''		OTE: Heat dissipation is calculated based on the measured watts, assuming the service level is attained fo		
Declared Noise Emissions (in accordance with	one nour.	Sound Power (LwAd, bels) Sound Pressure (LpAm, decibels)		
SO 7779 and ISO 9296) Typically Configured – dle		3.2		21
Fixed Disk – Random writes		3.4		23
Optical Drive sequential		<u> </u>		22
eads		3.1		22
	Spare parts a production.	eable M.2 PCIe NVME ire available through	SSD & 2.5"/3.5" SATA HDD out the warranty period and or f	or up to "5" years after the end of
	Batteries use Mercury grea Cadmium gre Battery size: Battery type:	ed in the product do r liter than 1ppm by we leater than 20ppm by CR2032 (coin cell) Lithium	oot contain: eight weight	
Additional Information	 This product is in compliance with the Restrictions of Hazardous Substances (RoHS) directive - 2011/65/EC. This HP product is designed to comply with the Waste Electrical and Electronic Equipment (WEEE) Directive – 2002/96/EC. This product is in compliance with California Proposition 65 (State of California; Safe Drinking Water and Toxic Enforcement Act of 1986). Plastics parts weighing over 25 grams used in the product are marked per ISO11469 and ISO1043. This product contains a minimum of 35% post-consumer recycled (PCR) plastic (by wt.); including 10% ITE-derived post-consumer recycled plastic.* This product is 93.6% recycle-able when properly disposed of at end of life. *Recycled plastic content percentage is based on the definition set in the IEEE 1680.1-2018 standard. 			
Packaging Materials	External:	PAPER/Corrugated		424 g
(vary by country)		PAPER/Molded Pu		468 g
, o, coa ,,			lene low density - LDPE	-
	The plastic packaging material contains at least 20-30% recycled content.			
		ackaging material co		



Material Usage	This product does not contain any of the following substances in excess of regulatory limits (refer to
	the HP General Specification for the Environment at
	http://www.hp.com/hpinfo/globalcitizenship/environment/pdf/gse.pdf):
	• Asbestos
	Certain Azo Colorants
	Certain Brominated Flame Retardants – may not be used as flame retardants in plastics
	• Cadmium
	Chlorinated Hydrocarbons
	Chlorinated Paraffins
	• Formaldehyde
	Halogenated Diphenyl Methanes
	Lead carbonates and sulfates
	• Lead and Lead compounds
	Mercuric Oxide Batteries
	Nickel – finishes must not be used on the external surface designed to be frequently handled or
	carried by the user.
	Ozone Depleting Substances
	Polybrominated Biphenyls (PBBs)
	Polybrominated Biphenyl Ethers (PBBEs)
	Polybrominated Biphenyl Oxides (PBBOs)
	Polychlorinated Biphenyl (PCB)
	Polychlorinated Terphenyls (PCT)
	Polyvinyl Chloride (PVC) — except for wires and cables, and certain retail packaging has been
	voluntarily removed from most applications.
	Radioactive Substances
	• Tributyl Tin (TBT), Triphenyl Tin (TPT), Tributyl Tin Oxide (TBTO)
Packaging Usage	HP follows these guidelines to decrease the environmental impact of product packaging:
	Design packaging materials for ease of disassembly.
	• Maximize the use of post-consumer recycled content materials in packaging materials.
	• Use readily recyclable packaging materials such as paper and corrugated materials.
	Reduce size and weight of packages to improve transportation fuel efficiency.
	Plastic packaging materials are marked according to ISO 11469 and DIN 6120 standards.
End-of-life Management	HP Inc. offers end-of-life HP product return and recycling programs in many geographic areas. To
and Recycling	recycle your product, please go to: http://www.hp.com/go/reuse-recycle or contact your nearest HP
	sales office. Products returned to HP will be recycled, recovered or disposed of in a responsible
	manner.
	The EU WEEE directive (2002/95/EC) requires manufacturers to provide treatment information for
	each product type for use by treatment facilities. This information (product disassembly
	instructions) is posted on the Hewlett Packard web site at: http://www.hp.com/go/recyclers. These
	instructions may be used by recyclers and other WEEE treatment facilities as well as HP OEM
	customers who integrate and re-sell HP equipment.
HP Inc. Corporate	For more information about HP's commitment to the environment:
Environmental	
Information	Global Citizenship Report
	http://www.hp.com/hpinfo/globalcitizenship/gcreport/index.html
	Eco-label certifications
	http://www8.hp.com/us/en/hp-information/environment/ecolabels.html
	ISO 14001 certificates:
	http://www.hp.com/hpinfo/globalcitizenship/environment/pdf/PC_GBU_Product_Design_ISO_14K_
	Certificate.pdf and http://www.hp.com/hpinfo/globalcitizenship/environment/pdf/cert.pdf



Standard Features and Configurable Components (availability may vary by country)

footnotes	Percentage of ocean-bound plastic and PCR contained in each component varies by product
	 Recycled plastic content percentage is based on the definition set in the IEEE 1680.1-2018 standard.
	 100% outer box packaging and corrugated cushions made from sustainably sourced certified and recycled fibers.
	Fiber cushions made from 100% recycled wood fiber and organic materials.
	Plastic cushions are made from >90% recycled plastic.
	 recycled metal is expressed as a percentage of the total weight of the metal according to ISO 14021
	definitions for metal parts over 25 grams.

HP ProDesk 4 Tower G1i / G1i E Desktop AI PC

Eco-Label Certifications & declarations	labeled with one or more of these IT ECO declaration US ENERGY STAR® US Federal Energy Manag EPEAT® Climate+ register status in your country.* TCO Certified China Energy Conservation China State Environments Taiwan Green Mark Korea Eco-label Japan PC Green label Commission Regulation (19)	gement Program (FEMP) red in the United States. See http://v on Program (CECP) al Protection Administration (SEPA) EC) No 617/2013 (ErP Lot 3) tion according to IEEE 1680.1-2018 EPE	ww.epeat.net for registration	
Sustainable Impact Specifications	the speaker 95% recycled plastic used 20% recycled metal used At least 60% of post-cons 100% Recycled Rare Eart Outside Box and corrugat	in parts sumer recycled plastic used in syste h Elements (REE) used in speaker ted cushions are 100% sustainably s on inside box is 100% sustainably so	m ourced and recyclable	
System Configuration	The configuration used for the End Desktop model is based on a Typic	ergy Consumption and Declared Nois cally Configured Desktop.	se Emissions data for the	
Energy Consumption (in accordance with US ENERGY STAR® test method)	115VAC, 60Hz 230VAC, 50Hz 100VAC, 60Hz			
Normal Operation (Short idle)	5.72 W	5.78 W	5.69 W	
Normal Operation (Long idle)	2.09 W	2.11 W	2.08 W	
Sleep	2.09 W 2.11 W 2.08 W			
Off	0.56 W	0.59 W	0.55 W	



	NOTE: Energy efficiency data listed is f HP computers marked with the ENERG' Protection Agency (EPA) ENERGY STAR STAR® certified configurations, then endisk drive, a high efficiency power supp	Y STAR® Logo are certified with the ® specifications for computers. If a vergy efficiency data listed is for a t	applicable U.S. Environmental model family does not offer ENERGY ypically configured PC featuring a hard	
Heat Dissipation*	115VAC, 60Hz 230VAC, 50H		100VAC, 60Hz	
Normal Operation (Short idle)	20 BTU/hr 20 BTU/hr 19 BTU/l		19 BTU/hr	
Normal Operation (Long idle)	7 BTU/hr	7 BTU/hr 7 BTU/hr		
Sleep	7.1 BTU/hr	7 BTU/hr	7.1 BTU/hr	
Off	1.9 BTU/hr	2 BTU/hr	1.9 BTU/hr	
	NOTE: Heat dissipation is calculated bahour.	sed on the measured watts, assum	ning the service level is attained for one	
Declared Noise Emissions (in accordance with ISO 7779 and ISO 9296)	Sound Power (L _{WAd} , bels)		Sound Pressure (L _{pAm} , decibels)	
Typically Configured — Idle	3.1 23			
Fixed Disk – Random writes	3.2 25			
Optical Drive - Sequential reads	3.1			
Longevity and Upgrading	This product can be upgraded, possibly extending its useful life by several years. Upgradeable features and/or components contained in the product may include: • 2 DIMM memory slots • Interchangeable M.2 PCIe NVME SSD & 2.5"/3.5" SATA HDD Spare parts are available throughout the warranty period and or for up to "5" years after the end of production.			
Batteries	This battery(s) in this product complies with EU Directive 2006/66/EC Batteries used in the product do not contain: Mercury greater than 1ppm by weight Cadmium greater than 20ppm by weight Battery size: CR2032 (coin cell) Battery type: Lithium			
Additional Information	 This product is in compliance with the Restrictions of Hazardous Substances (RoHS) directive - 2011/65/EC. This HP product is designed to complies with the Waste Electrical and Electronic Equipment (WEEE) Directive – 2002/96/EC. This product is in compliance with California Proposition 65 (State of California; Safe Drinking Water and Toxic Enforcement Act of 1986). This product is in compliance with the IEEE 1680.1 (EPEAT) standard at the ® Climate+ level, see http://www.epeat.net Plastics parts weighing over 25 grams used in the product are marked per ISO11469 and ISO1043. This product contains 44.4% post-consumer recycled plastic (by wt.) This product is 93.6% recycle-able when properly disposed of at end of life. 			



Packaging Materials	External:	PAPER/Corrugated	1106 g	
(vary by country)	Internal:	Internal: PAPER/Molded Pulp 676 g		
		OTHER/Other	36 g	
Material Usage	the HP General http://www Asbestos Certain Azi Certain Bro Cadmium Chlorinate Chlorinate Halogenat Lead carbo Lead and L Mercuric O Nickel – fir carried by th Ozone Dep Polybromi Polybromi Polychlorii Polychlorii Polychlorii	rtain Azo Colorants rtain Brominated Flame Retardants – may not be used as flame retardants in plastics dmium lorinated Hydrocarbons lorinated Paraffins rmaldehyde logenated Diphenyl Methanes ad carbonates and sulfates ad and Lead compounds ercuric Oxide Batteries ckel – finishes must not be used on the external surface designed to be frequently handled or ied by the user. one Depleting Substances lybrominated Biphenyls (PBBs) lybrominated Biphenyl Ethers (PBBEs) lybrominated Biphenyl Oxides (PBBOs) lychlorinated Biphenyl (PCB) lychlorinated Terphenyls (PCT) lyvinyl Chloride (PVC) – except for wires and cables, and certain retail packaging has been intarily removed from most applications.		
Dealer sine Hears	Tributyl Tin (TBT), Triphenyl Tin (TPT), Tributyl Tin Oxide (TBTO)			
Packaging Usage	HP follows these guidelines to decrease the environmental impact of product packaging: • Design packaging materials for ease of disassembly. • Maximize the use of post-consumer recycled content materials in packaging materials. • Use readily recyclable packaging materials such as paper and corrugated materials. • Reduce size and weight of packages to improve transportation fuel efficiency. • Plastic packaging materials are marked according to ISO 11469 and DIN 6120 standards.			
End-of-life Management and Recycling	HP Inc. offer recycle your sales office. manner. The EU WEE each productions instructions	rs end-of-life HP product return and recycling programs in product, please go to: http://www.hp.com/go/reuse-recy. Products returned to HP will be recycled, recovered or dis E directive (2002/95/EC) requires manufacturers to provice type for use by treatment facilities. This information (provice) is posted on the Hewlett Packard web site at: http://www.may be used by recyclers and other WEEE treatment facility who integrate and re-sell HP equipment.	many geographic areas. To ycle or contact your nearest HP sposed of in a responsible de treatment information for roduct disassembly w.hp.com/go/recyclers. These	



Standard Features and Configurable Components (availability may vary by country)

HP Inc. Corporate Environmental	For more information about HP's commitment to the environment:
Information	Global Citizenship Report http://www.hp.com/hpinfo/globalcitizenship/gcreport/index.html Eco-label certifications http://www8.hp.com/us/en/hp-information/environment/ecolabels.html ISO 14001 certificates: http://www.hp.com/hpinfo/globalcitizenship/environment/pdf/PC_GBU_Product_Design_ISO_14K_ Certificate.pdf and http://www.hp.com/hpinfo/globalcitizenship/environment/pdf/cert.pdf
Footnote	 Percentage of ocean-bound plastic and PCR contained in each component varies by product Recycled plastic content percentage is based on the definition set in the IEEE 1680.1-2018 standard. 100% outer box packaging and corrugated cushions made from sustainably sourced certified and recycled fibers. Fiber cushions made from 100% recycled wood fiber and organic materials. Plastic cushions are made from >90% recycled plastic. recycled metal is expressed as a percentage of the total weight of the metal according to ISO 14021 definitions for metal parts over 25 grams.

HP ProStudio 4 All-in-One G1i 23.8-inch Desktop AI PC

Eco-Label Certifications & declarations	This product has received or is in the process of being certified to the following approvals and may be labeled with one or more of these marks: IT ECO declaration US ENERGY STAR® US Federal Energy Management Program (FEMP) EPEAT® Climate+ registered in the United States. See http://www.epeat.net for registration status in your country. TCO Certified China Energy Conservation Program (CECP) China State Environmental Protection Administration (SEPA) Taiwan Green Mark Korea Eco-label Japan PC Green label Commission Regulation (EC) No 617/2013 (ErP Lot 3)
Sustainable Impact Specifications	 At least 25% ocean bound plastic-PET Bottle in the Fan and 5% ocean bound plastic-PET Bottle used in the Speaker At least 75% of post-consumer recycled plastic used in system 95% recycled plastic used in parts 20% recycled metal used in parts 100% recycled Aluminum used in thermal part and Stand part 100% Recycled Rear earth element (REE) used in speaker Outside Box and corrugated cushions are 100% sustainably sourced and recyclable Recycled Plastic cushions
System Configuration	The configuration used for the Energy Consumption and Declared Noise Emissions data for the Desktop model is based on a "Typically Configured Desktop".



Energy Consumption (in accordance with US ENERGY STAR® test method)	115VAC, 60Hz	230VAC, 50Hz	100VAC, 60Hz	
Normal Operation (Short idle)	17.30 W	17.20 W	17.52 W	
Normal Operation (Long idle)	1.89 W 1.80		1.79 W	
Sleep	1.89 W	1.80 W	1.79 W	
Off	0.64 W	0.63 W	0.61 W	
	HP computers marked with the ENERG Protection Agency (EPA) ENERGY STAF	GY STAR® Logo are certified with R® specifications for computers. energy efficiency data listed is for	If a model family does not offer ENERGY ratypically configured PC featuring a hard	
Heat Dissipation*	115VAC, 60Hz	230VAC, 50Hz	100VAC, 60Hz	
Normal Operation (Short idle)	58.99 BTU/hr	58.65 BTU/hr	59.74 BTU/hr	
Normal Operation (Long idle)	6.44 BTU/hr	6.14 BTU/hr	6.10 BTU/hr	
Sleep	6.44 BTU/hr	6.14 BTU/hr	6.10 BTU/hr	
Off	2.18 BTU/hr 2.15 BTU/hr 2.08 BTU/hr			
Declared Noise Emissions (in accordance with ISO 7779 and ISO 9296)	Sound Power (LwAd, bels)		Sound Pressure (L _{pAm} , decibels)	
Typically Configured — Idle	2.8		14	
Fixed Disk – Random writes	3.0		19	
Optical Drive – Sequential				
reads Longevity and Upgrading	This product can be upgraded, possibly extending its useful life by several years. Upgradeable features and/or components contained in the product may include: • 2 SODIMM memory slots Spare parts are available throughout the warranty period and or for up to "5" years after the end of production.			
Batteries	This battery(s) in this product comply with EU Directive 2006/66/EC Batteries used in the product do not contain: Mercury greater than 1ppm by weight Cadmium greater than 20ppm by weight			
	Battery size: CR2032 (coin cell) Battery type: Lithium			



Additional Information	 This product is in compliance with the Restrictions of Hazardous Substances (RoHS) directive - 2011/65/EC. This HP product is designed to comply with the Waste Electrical and Electronic Equipment (WEEE) Directive - 2002/96/EC. 							
	 This product is in compliance with California Proposition 65 (State of California; Safe Drinking Water and Toxic Enforcement Act of 1986). This product is in compliance with the IEEE 1680 (EPEAT) standard, see http://www.epeat.net. Plastics parts weighing over 25 grams used in the product are marked per ISO11469 and ISO1043. This product contains a minimum of 50% post-consumer recycled (PCR) plastic (by wt.); including 10% ITE-derived post-consumer recycled plastic.* This product is 95.9% recycle-able when properly disposed of at end of life. *Recycled plastic content percentage is based on the definition set in the IEEE 1680.1-2018 standard.							
					Packaging Materials	External:	PAPER/Corrugated	1102.6g
					(vary by country)		Molded Pulp Cushion	1711.8g
					(vary by country)	Internal:	Wood fiber	Og
	LDPE	39.6g						
The plastic packaging material contains at least 0.0% recycled content.								
The corrugated paper packaging materials contains at least 90.0% recycled content.								
Material Usage	This product does not contain any of the following substances in excess of regulatory limits (refer to							
•	the HP General Specification for the Environment at							
	http://www.hp.com/hpinfo/globalcitizenship/environment/pdf/gse.pdf):							
	• Asbestos							
	Certain Azo Colorants							
	Certain Brominated Flame Retardants – may not be used as flame retardants in plastics							
	• Cadmium							
	Chlorinated Hydrocarbons							
	Chlorinated Paraffins Formaldahyda							
	• Formaldehyde							
	Halogenated Diphenyl Methanes Load carbonates and sulfates							
	Lead carbonates and sulfates Lead and Lead compounds							
	Lead and Lead compounds Mercuric Oxide Batteries							
	Mercuric Oxide Batteries Nickel – finishes must not be used on the external surface designed to be frequently handled or							
	• Nicket – finishes must not be used on the external surface designed to be frequently handled of carried by the user.							
	Ozone Depleting Substances							
	Polybrominated Biphenyls (PBBs)							
	Polybrominated Biphenyl Ethers (PBBEs)							
	Polybrominated Biphenyl Oxides (PBBOs)							
	Polychlorinated Biphenyl (PCB)							
	Polychlorinated Terphenyls (PCT)							
	• Polyvinyl Chloride (PVC) — except for wires and cables, and certain retail packaging has been							
	voluntarily removed from most applications.							
	 Radioactive Substances Tributyl Tin (TBT), Triphenyl Tin (TPT), Tributyl Tin Oxide (TBTO) 							
Packaging Usage								
· actualing obuge	HP follows these guidelines to decrease the environmental impact of product packaging:							
	• Eliminate the use of heavy metals such as lead, chromium, mercury and cadmium in packaging materials.							
	• Eliminate the use of ozone-depleting substances (ODS) in packaging materials.							
	Design packaging materials for ease of disassembly.							
	Maximize the use of post-consumer recycled content materials in packaging materials.							
	Use readily recyclable packaging materials such as paper and corrugated materials.							



Standard Features and Configurable Components (availability may vary by country)

footnotes	 Percentage of ocean-bound plastic & PCR contained in each component varies by product Recycled plastic content percentage is based on the definition set in the IEEE 1680.1-2018 standard. External power supplies, WWAN modules, power cords, cables and peripherals excluded. 100% outer box packaging and corrugated cushions made from sustainably sourced certified and recycled fibers. Plastic cushions are made from >90% recycled plastic. 	
End-of-life Management and Recycling	HP Inc. offers end-of-life HP product return and recycling programs in many geographic areas. To recycle your product, please go to: http://www.hp.com/go/reuse-recycle or contact your nearest HP sales office. Products returned to HP will be recycled, recovered or disposed of in a responsible manner. The EU WEEE directive (2002/95/EC) requires manufacturers to provide treatment information for each product type for use by treatment facilities. This information (product disassembly instructions) is posted on the Hewlett Packard web site at: http://www.hp.com/go/recyclers. These instructions may be used by recyclers and other WEEE treatment facilities as well as HP OEM customers who integrate and re-sell HP equipment. Global Citizenship Report http://www.hp.com/hpinfo/globalcitizenship/gcreport/index.html Eco-label certifications http://www8.hp.com/us/en/hp-information/environment/ecolabels.html ISO 14001 certificates: http://h20195.www2.hp.com/V2/GetDocument.aspx?docname=c04755842 and http://www.hp.com/hpinfo/globalcitizenship/environment/pdf/cert.pdf	
	Reduce size and weight of packages to improve transportation fuel efficiency. Plastic packaging materials are marked according to ISO 11469 and DIN 6120 standards.	

SERVICE AND SUPPORT

On-site Warranty¹: One-year (1-1-1) limited warranty delivers one year of on-site, next business day² service for parts and labor support. Service offers terms up to 5 years by choosing an optional HP Care Pack. To choose the right level of service for your HP product, visit HP Care Pack Central: http://www.hp.com/go/cpc.³

- 1. Terms and conditions may vary by country. Certain restrictions and exclusions apply. Other warranty variations may be offered in your region.
- 2. On-site service may be provided pursuant to a service contract between HP and an authorized HP third-party provider and is not available in certain countries. Global service response times are based on commercially reasonable best effort and may vary by country.
- 3. Service levels and response times for HP Care Packs may vary depending on your geographic location. Service starts on date of hardware purchase. Restrictions and limitations apply. For details, visit www.hp.com/go/cpc. HP services are governed by the applicable HP terms and conditions of service provided or indicated to Customer at the time of purchase. Customer may have additional statutory rights according to applicable local laws, and such rights are not in any way affected by the HP terms and conditions of service or the HP Limited Warranty provided with your HP Product.



Technical Specifications - Processors

PROCESSORS

Intel Core Ultra Processors 200S series

All HP ProDesk 4 & ProStudio 4 G1i Business PC models featuring this technology include processors that are part of the Intel® Stable Image Platform Program (SIPP) designed to ensure the stability promise inherent in the value proposition of the HP ProDesk and ProStudio G1i Business PC.

Intel® Advanced Management Technology (AMT)¹ v19 – An advanced set of remote management features and functionality which provides network administrators the latest and most effective tools to remotely discover, heal, and protect networked client systems regardless of the system's health or power state. AMT 19 includes the following advanced management functions:

- Support for configuration of Intel® AMT 19.0 capabilities
- No reset after provisioning
- Support for Intel® Enterprise Digital Fence
- The Platform Discovery Utility can now discover these additional Intel® products:
 - Intel® Identity Protection Technology with One Time Password
 - o Public Key Infrastructure
 - Multi Factor Authentication
- Profile Editor and Profile Editor Plugin Interface
- Required Permissions for Solutions Framework

1. Intel® Active Management Technology requires an Intel® AMT-enabled chipset, network hardware and software, as well as connection with a power source and a corporate network connection. Setup requires configuration by the purchaser and may require scripting with the management console or further integration into existing security frameworks to enable certain functionality. It may also require modifications of implementation of new business processes.



Technical Specifications - Display Panel Specifications

DISPLAY PANEL SPECIFICATIONS

NOTE: All specifications represent the typical specifications provided by HP's component manufacturers; actual performance may vary either higher or lower.

HP ProStudio 4 All-in-One G1i 23.8-inch Desktop AI PC

23.8" diagonal IPS widescreen WLED backlit anti-glare LCD (1920 x 1080) Projected Capacitive Touch supports up to 10 touch-points

Support HW low blue light feature

 Typo
 IPS WLED Backlit LCD

 Active area (mm)
 527.04 x 296.46

 Native resolution (HxV)
 1920 x 1080

Refresh rate 75 Hz @ 1920 x 1080

Aspect ratio 16:9

Pixel pitch (HxV)(mm) 0.2745 x 0.2745

Contrast ratio1000:1Brightness300nits*Viewing angle (HxV)178° x 178°

Backlight lamp life (to half brightness) 30,000 hours minimum

Color support Up to 16.7 million colors with 8 Bit (6 Bit + FRC)

Color gamutsRGB 99%Anti-glareYesResponse time14ms

Default color temperature Warm (6500K)

NOTE*: Actual brightness will be lower with touchscreen

23.8" diagonal IPS widescreen WLED backlit anti-glare LCD (1920 x 1080) non-touch

Support HW low blue light feature

 Type
 IPS WLED Backlit LCD

 Active area (mm)
 527.04 x 296.46

 Native resolution (HxV)
 1920 x 1080

Refresh rate 75Hz @ 1920 x 1080

Aspect ratio 16:9

Pixel pitch (HxV)(mm) 0.2745 x 0.2745

Contrast ratio1000:1Brightness250nits*Viewing angle (HxV)178° x 178°

Backlight lamp life (to half brightness) 30,000 hours minimum

Color support Up to 16.7 million colors with 8 Bit (6 Bit + FRC)

Color gamutsRGB99%Anti-glareYesResponse time14ms

Default color temperature Warm (6500K)

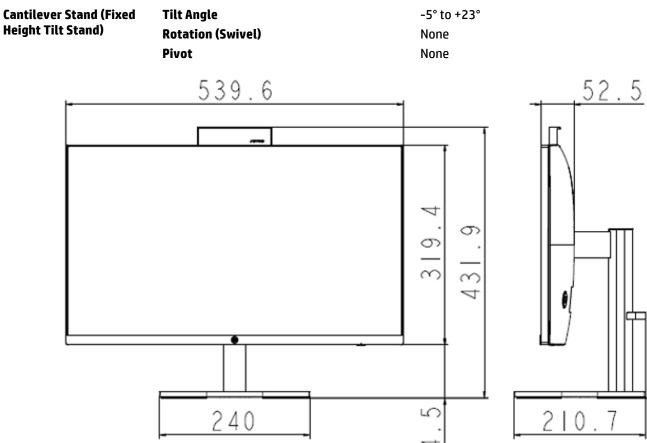


Technical Specifications - All-in-One Stand Specifications

ALL-IN-ONE STAND SPECIFICATIONS

HP ProStudio 4 All-in-One G1i 23.8-inch Desktop AI PC

HP ProStudio 4 G1i 23.8" AIO Cantilever Stand





210

Technical Specifications - All-in-One Stand Specifications

240

HP ProStudio 4 G1i 23.8" AIO Height Adjustment

Adjustable Height Stand

Height Adjustment (Landscape Mode)
Height Adjustment (Portrait Mode)
Tilt Angle
Rotation (Swivel)
Pivot

None

5.12 in / 130mm
N/A
-5° to +23°
None

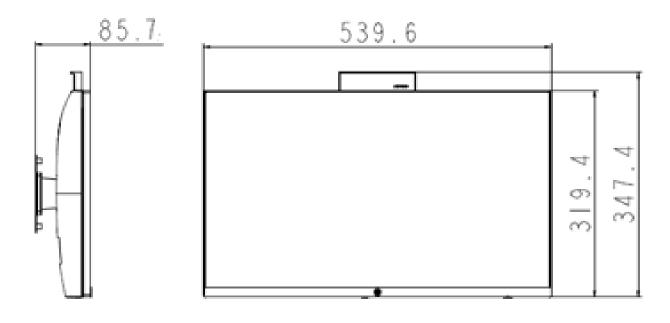
539.6



Technical Specifications - All-in-One Stand Specifications

HP ProStudio 4 G1i 23.8" AIO VESA Plate

No Stand	Tilt Angle	None
(VESA COVER with VESA Plate)	Rotation (Swivel)	None
	Pivot	None





Technical Specifications – Graphics

GRAPHICS

HP ProDesk 4 Mini G1i Desktop AI PC Intel® UHD Graphics (integrated)

Up to four simultaneous displays, 4K60Hz display concurrent with:

- Single external display up to 8K60Hz, supported by joining two pipes over single port.
- Up to 4x4K60Hz External display (3 Native video ports + 1 Flex IO options)

Graphics Controller Integrated

DisplayPort™ Supports up to UHBR20

Support MST (Multi-Stream Transport), Maximum of 3 displays with Daisy-Chain monitor

Support VESA DSC 1.2b

Support HDCP

Support up to 36 BPP (Bit Pre Pixel)

Supports HDMI 2.1 features

Supports up to 6Gbps TMDS link rates on 3 lanes Supports up to 12Gbps FRL link rates on 4 lanes

Supports HDCP 2.3

Supports audio over HDMI

Support up to 36 BBP (Bit Pre Pixel)

VGA (optional) VGA output

USB-C® DP Alt Mode (optional) DisplayPort™ over the USB-C® module

Memory The actual amount of maximum graphics memory can be >4GB. System memory is allocated

for graphics as needed using Intel's Dynamic Video Memory Technology (DVMT), to provide

an optimal balance between graphics and system memory use.

Graphics/Video API Support HEVC/VP9 8k@60 12-bit 420/422/444 Decode

AV1 8K@60 10-bit 420 Decode

AVC 4k@60 8bit 420 Decode

HDR

rect3D* 2015 /Dircet3D 12/Direct3D 11.2/Direct/Direct3D11.1/Direct3D 10/Direct2D

OpenGL* 4.5
OpenCL* 3.0
Direct X* 12

Max. Resolution (Native HDMI) HMDI 2.1 (TMDS 6Gbps) 4K@60HZ 24 bpp

Max. Resolution (Native DP) DP2.1 (HBR3) 7680 x 4320 @60hz (with DSC)

Max Resolution (optional VGA) 2048 x 1536@60Hz

Max Resolution (optional DP) 8K@240 Hz,16K@60 Hz (with DSC)



Technical Specifications – Graphics

Max Resolution (optional HDMI) HDMI2.1 (FRL 12G bps) 8K60Hz (Compressed, 5K120Hz compressed, 4K144Hz compressed)

Max Resolution (option Type C) DP2.1 (HBR3) 7680 x 4320@60Hz (with DSC)



Technical Specifications – Graphics

HP ProDesk 4 SFF G1i Desktop AI PC

Intel® HD Graphics (integrated)

Up to three simultaneous displays, 4K60Hz display concurrent with:

— Single external display up to 8K60Hz, supported by joining two pipes over single port.

— Up to 3x4K60Hz External display. (2 Native video ports + 1 Flex IO options)

VGA Controller Integrated

DisplayPort™ Multimode capable; supports HDCP, Display Port Audio, Native support HBR3 link

rates/option DP support to UHBR20 and Multi-Stream Technology for a maximum of 3

displays connected to any output controlled by Intel® Graphics

HDMI (Native / optional)USB-C® DP Alt Mode (optional)

VGA (optional) VGA output

USB-C® DP Alt Mode (optional) DisplayPort™ over the optional USB-C® module (Support DP1.4 HBR32)

Memory The actual amount of maximum graphics memory can be >4GB. System memory is allocated

for graphics as needed using Intel's Dynamic Video Memory Technology (DVMT), to provide

an optimal balance between graphics and system memory use.

Maximum Color Depth Supports up to 36 BPP (Bit Per Pixel)

Graphics/Video API Support Decode: HEVC/VP9 8K60 12-bit 420/422/444*, AV1 8K60 10-bit 420, AVC 4K60 8-bit 420

Encode: HEVC/VP9 8K30 10-bit 420/444*, AV1 8K30 10-bit 420 (FF accel), AVC 4K60 8-bit

420 HDR

Dolby Vision 420/422 w/ DSC 1.2

DX12 Ultimate

Max. Resolution (VGA Option) 2048 x 1536@60Hz

Max. Resolution (Native HDMI) HDMI TMDS 6G: 4096 x 2160@,60Hz

Max. Resolution (Option HDMI) HDMI2.1 FRL 12G: 8K60Hz Compressed, 5K120Hz compressed, 4K144Hz compressed

Max. Resolution (On board DP) DP2.1 HBR3: 7680 x 4320@60Hz (with DSC)

Max. Resolution (Option DP) DP2.1 UHBR20: 8K60Hz compressed, 5K120Hz compressed

Max. Resolution (Option Type C) DP HBR3: 7680 x 4320@60Hz (with DSC)



Technical Specifications – Graphics

AMD Radeon™ RX 6300 2GB GDDR6 Graphics card

Engine Clock Base: 1512 Mhz Boost: 2040 Mhz

Memory Size / Width 2GB / 32bit

Graphic Memory Type / Clock 512M x32 GDDR6 ,1 pcs / 16Gbps

 Max. Resolution (HDMI)
 7680 x 4320@60Hz

 Max. Resolution (DP)
 7680 x 4320@120Hz

Multi Display Support 2 displays

HDCP Compliance Yes

Rear I/O connectors (bracket) HDMI x1+ DPx1 (LP)

Cooling (active/passive) Active **Total power consumption (W)** 57W

Form-factor X:160.2mm/Y:68.9mm/Z: 22.6mm PCB with single slot

NVIDIA® RTX A1000 8GB GRAPHICS

GPU Clocks Base: 721 Mhz Boost: 1462 Mhz

Memory size / Bus Width 8GB / 128bits

Graphic Memory Type / Clock 8GB GDDR6/6001MHz

Max. Resolution (DP1.4a) 7680 x 4320 x24 bpp @120Hz/60Hz

Multi Display Support 4 displays

HDCP Compliance Yes
Rear I/O connectors (bracket) mDPx4
Cooling (active/passive) Active
Total power consumption (W) 50W

Form Factor H: 2.7"(68.58mm) x L: 6.4"(162.56mm), single slot

NVIDIA® RTX A400 4GB Graphics

GPU Clocks Base: 1417 Mhz Boost: 1762 Mhz

Memory size / Bus Width 4GB / 64 bits

Graphic Memory Type / Clock 4GB GDDR6/6001MHz

Max. Resolution (DP1.4a) 7680 x 4320 x24 bpp @120Hz/60Hz

Multi Display Support 4 displays

HDCP ComplianceYesRear I/O connectors (bracket)mDPx4Cooling (active/passive)ActiveTotal power consumption (W)50W

Form Factor H: 2.7"(68.58mm) x L: 6.4"(162.56mm), single slot



Technical Specifications – Graphics

HP ProDesk 4 Tower G1i / G1i E Desktop AI PC

Intel® HD Graphics (integrated)

Up to three simultaneous displays, 4K60Hz display concurrent with:

— Single external display up to 8K60Hz, supported by joining two pipes over single port.

— Up to 3x4K60Hz External display. (2 Native video ports + 1 Flex IO options)

VGA Controller Integrated

DisplayPort™ Multimode capable; supports HDCP, Display Port Audio, Native support HBR3 link

rates/option DP support to UHBR20 and Multi-Stream Technology for a maximum of 3

displays connected to any output controlled by Intel® Graphics

HDMI (Native / optional)USB-C® DP Alt Mode (optional)

VGA (optional) VGA output

USB-C® DP Alt Mode (optional) DisplayPort™ over the optional USB-C® module (Support DP1.4 HBR32)

Memory The actual amount of maximum graphics memory can be >4GB. System memory is

allocated for graphics as needed using Intel's Dynamic Video Memory Technology (DVMT),

to provide an optimal balance between graphics and system memory use.

Maximum Color Depth Supports up to 36 BPP (Bit Per Pixel)

Graphics/Video API Support Decode: HEVC/VP9 8K60 12-bit 420/422/444*, AV1 8K60 10-bit 420, AVC 4K60 8-bit 420

Encode: HEVC/VP9 8K30 10-bit 420/444*, AV1 8K30 10-bit 420 (FF accel), AVC 4K60 8-bit

420 HDR

Dolby Vision 420/422 w/ DSC 1.2

DX12 Ultimate

Max. Resolution (VGA Option) 2048 x 1536@60Hz

Max. Resolution (Native HDMI) HDMI TMDS 6G: 4096 x 2160@,60Hz

Max. Resolution (Option HDMI) HDMI2.1 FRL 12G: 8K60Hz Compressed, 5K120Hz compressed, 4K144Hz compressed

Max. Resolution (Native DP)

DP2.1 HBR3: 7680 x 4320@60Hz (with DSC)

Max. Resolution (Option DP) DP2.1 UHBR20: 8K60Hz compressed, 5K120Hz compressed

Max. Resolution (Option Type C) DP HBR3: 7680 x 4320@60Hz (with DSC)

NVIDIA® GeForce® RTX 3050 8GB GDDR6 Graphics Card

Engine Clock Base: 1515 Mhz Boost: 1755 Mhz

Frame Buffer Size / Width 8GB/128bit

Graphic Memory Type / Clock 512M x32 GDDR6 @ 4 pcs/14Gbps

 Max. Resolution (HDMI)
 7680 x 4320@60Hz

 Max. Resolution (DP)
 7680 x 4320@60Hz

Multi Display Support 4 displays

HDCP Compliance Yes

Rear I/O connectors (bracket) HDMI x1+ DPx3

Cooling (active/passive) Active fansink with 4 pin fan control

Total power consumption (W) 120W

Form-factor ATX (X:144.7mm/Y:111.15mm/Z: 36.70mm) PCB with ATX dual slot bracket

NOTE: PCIe 2x4 power connector requires for RTX3050 with 400W PSU



Technical Specifications – Graphics

Intel® Arc™ A380 6GB GDDR6 Graphics card4

Engine Clock 2150Mhz **Frame Buffer Size / Width** 6GB/96bit

Graphic Memory Type / ClockGDDR6 ,3 pcs/15.5GbpsMax. Resolution (HDMI)4096 x 2160@60HzMax. Resolution (DP)7680 x 4320@60Hz

Multi Display Support 4 displays

HDCP Compliance Yes

Rear I/O connectors (bracket) DP x3 + HDMI x1

Cooling (active/passive) Active
Total power consumption (W) 75W

AMD Radeon™ RX 6300 2GB GDDR6 Graphics card

Engine Clock Base: 1512 Mhz Boost: 2040 Mhz

Memory Size / Width 2GB / 32bit

Graphic Memory Type / Clock 512M x32 GDDR6 ,1 pcs / 16Gbps

 Max. Resolution (HDMI)
 7680 x 4320@60Hz

 Max. Resolution (DP)
 7680 x 4320@120Hz

Multi Display Support 2 displays

HDCP Compliance Yes

Rear I/O connectors (bracket) HDMI x1+ DPx1 (LP)

Cooling (active/passive) Active
Total power consumption (W) 57W

Form-factor X:160.2mm/Y:68.9mm/Z: 22.6mm PCB with single slot

NVIDIA® RTX A400 4GB Graphics

GPU Clocks Base: 1417 Mhz Boost: 1762 Mhz

Memory size / Bus Width 4GB / 64 bits

Graphic Memory Type / Clock 4GB GDDR6/6001MHz

Max. Resolution (DP1.4a) 7680 x 4320 x24 bpp @120Hz/60Hz

Multi Display Support 4 displays

HDCP Compliance Yes
Rear I/O connectors (bracket) mDPx4
Cooling (active/passive) Active
Total power consumption (W) 50W

Form Factor H: 2.7"(68.58mm) x L: 6.4"(162.56mm), single slot



Technical Specifications – Graphics

HP ProStudio 4 All-in-One G1i 23.8-inch Desktop AI PC

Intel® UHD Graphics (integrated)

Graphics Controller Integrated

DisplayPort™ Multimode capable; supports HDCP, Display Port Audio , HBR2 link rates and Multi-Stream

Technology for a maximum of 3 displays connected to any output controlled by Intel®

Graphics

HDMI (Native / optional)Supports HDMI 2.1 features

Supports HDCP 2.3

Supports audio over HDMI

USB-C® DP Alt Mode (optional) DisplayPort™ over the USB-C® module

MemoryThe actual amount of maximum graphics memory can be >4GB. System memory is allocated

for graphics as needed using Intel's Dynamic Video Memory Technology (DVMT), to provide

an optimal balance between graphics and system memory use.

Maximum Color Depth up to 16 bits/color

Graphics/Video API Support Decode: HEVC/VP9 8K60 12-bit 420/422/444*, AV1 8K60 10-bit 420, AVC 4K60 8-bit 420

Encode: HEVC/VP9 8K30 10-bit 420/444*, AV1 8K30 10-bit 420 (FF accel), AVC 4K60 8-bit

420 HDR

DX12

Max. Resolution (HDMI) 4096 x 2160@60Hz

Max. Resolution (DP) DP2.1 (HBR3) 5120 x 3200 @60hz 24 bpp

Max. Resolution (Optional DP) 5120 x 2160@60Hz Max. Resolution (Optional HDMI) 3840 x 2160@60Hz

AMD Radeon™ RX 6450M 2GB GDDR6 Graphics card

Engine Clock Base: 2000 Mhz Boost: 2460 Mhz

Memory Size / Width 4GB / 32bit

Graphic Memory Type / Clock 512M x32 GDDR6 ,2 pcs / 16Gbps

HDCP Compliance Yes **Total power consumption (W)** 25W



Technical Specifications – Storage

STORAGE

NOTE: Starting from November 1st, 2023, all shipments will require Windows to be installed when selecting a SSD. HDD can only be configured as additional data drives and not as the boot drive.

1TB 7200RPM 3.5in SATA HDD

Capacity 1TB

Rotational Speed 7,200 rpm **Interface** SATA 6 Gb/s **Buffer Size** 64MB

 Logical Blocks
 1,953,525,168

 Seek Time
 11 ms (Average)

 Height
 1in/2.54cm

Width (nominal) Media diameter: 3.5 in/8.89 cm

Physical size: 4 in/10.2 cm

Operating Temperature 41° to 131° F (5° to 55° C)

NOTE: For storage drives, GB = 1 billion bytes. TB = 1 trillion bytes. Actual formatted capacity is less. Up to 36GB (for Windows) is reserved for system recovery software.

2TB 7200RPM 3.5in SATA HDD

Capacity 2TB

Rotational Speed 7,200 rpm **Interface** SATA 6 Gb/s **Buffer Size** 128MB

 Logical Blocks
 3,907,050,336

 Seek Time
 11 ms (Average)

 Height
 1.028in/26.11mm

Width (nominal) Media diameter: 3.5 in/8.89 cm

Physical size: 4 in/10.2 cm

Operating Temperature 41° to 131° F (5° to 55° C)

NOTE: For storage drives, GB = 1 billion bytes. TB = 1 trillion bytes. Actual formatted capacity is less. Up to 36GB (for Windows) is reserved for system recovery software.

256GB M.2 2280 PCIe NVMe SSD

Capacity256GBInterfacePCIe NVMe

Minimum Sequential Read3100 MB/s ±20%Minimum Sequential Write1200 MB/s ±20%Logical Blocks500,118,192FeaturesTRIM; L1.2

NOTE: For storage drives, GB = 1 billion bytes. TB = 1 trillion bytes. Actual formatted capacity is less. Up to 36GB (for Windows) is reserved for system recovery software.



Technical Specifications – Storage

512GB M.2 2280 PCIe NVMe SSD

Capacity512GBInterfacePCIe NVMe

 $\begin{tabular}{llll} \textbf{Minimum Sequential Read} & 3500 \ MB/s \pm 20\% \\ \textbf{Minimum Sequential Write} & 1600 \ MB/s \pm 20\% \\ \textbf{Logical Blocks} & 1,000,215,216 \\ \textbf{Features} & TRIM; L1.2 \\ \end{tabular}$

NOTE: For storage drives, GB = 1 billion bytes. TB = 1 trillion bytes. Actual formatted capacity is less. Up to 36GB (for Windows) is reserved for system recovery software.

1TB M.2 2280 PCIe NVMe SSD

Capacity 1TB

Interface PCIe NVMe

Minimum Sequential Read3500 MB/s ±20%Minimum Sequential Write2700 MB/s ±20%Logical Blocks2,000,409,264FeaturesTRIM; L1.2

NOTE: For storage drives, GB = 1 billion bytes. TB = 1 trillion bytes. Actual formatted capacity is less. Up to 36GB (for Windows) is reserved for system recovery software.

512GB M.2 2280 PCIe NVMe Three Layer Cell SSD

Capacity 512GB
Interface PCIE Gen4x4
Minimum Sequential Read 6400 MB/s ±20%
Minimum Sequential Write 3500 MB/s ±20%
Logical Blocks 1,000,215,216
Features TRIM; L1.2; Pyrite 2.0

NOTE: For storage drives, GB = 1 billion bytes. TB = 1 trillion bytes. Actual formatted capacity is less. Up to 36GB (for Windows) is reserved for system recovery software.

1TB M.2 2280 PCIe NVMe Three Layer Cell SSD

Capacity 1TB

InterfacePCIE Gen4x4Minimum Sequential Read6400 MB/s ±20%Minimum Sequential Write5000 MB/s ±20%Logical Blocks2,000,409,264

Features TRIM; L1.2; Pyrite 2.0

NOTE: For storage drives, GB = 1 billion bytes. TB = 1 trillion bytes. Actual formatted capacity is less. Up to 36GB (for Windows) is reserved for system recovery software.



Technical Specifications – Storage

2TB M.2 2280 PCIe NVMe Three Layer Cell SSD

Capacity 2TB

Interface PCIE Gen4x4

Minimum Sequential Read 6400 MB/s ±20%

Minimum Sequential Write 5000 MB/s ±20%

Logical Blocks 4,000,797,360

Features TRIM; L1.2; Pyrite 2.0

NOTE: For storage drives, GB = 1 billion bytes. TB = 1 trillion bytes. Actual formatted capacity is less. Up to 36GB (for Windows) is reserved for system recovery software.

256GB M.2 2280 PCIe NVMe Self Encrypted OPAL2 Value SSD

Capacity 256GB
Interface PCIE NVMe
Minimum Sequential Read 3100 MB/s ±20%

Minimum Sequential Write 1200 MB/s ±20% Logical Blocks 500,118,192

Features TCG Opal 2.0; TRIM; L1.2

NOTE: For storage drives, GB = 1 billion bytes. TB = 1 trillion bytes. Actual formatted capacity is less. Up to 36GB (for Windows) is reserved for system recovery software.

512GB M.2 2280 PCIe NVMe Self Encrypted OPAL2 Three Layer Cell SSD

Capacity512GBInterfacePCIE Gen4x4Minimum Sequential Read6400 MB/s ±20%Minimum Sequential Write3500 MB/s ±20%Logical Blocks1,000,215,216

Features TRIM; L1.2; TCG Opal 2.0

NOTE: For storage drives, GB = 1 billion bytes. TB = 1 trillion bytes. Actual formatted capacity is less. Up to 36GB (for Windows) is reserved for system recovery software.

OPTICAL DISC DRIVES

HP 9.5mm Slim DVD-ROM Drive

Height 9.5 mm height

Orientation Either horizontal or vertical

Interface type SATA/ATAPI

Dimensions (W x H x D) 5.04 x 0.37 x 5.0 in (128 x 9.5 x 127 mm) without bezel

Weight (max) Up to 0.31 lb (140g) without bezel

Read Speeds DVD+R/-R/+RW/

-RW/+R DL /-R DL Up to 8X DVD-ROM Up to 8X CD-ROM, CD-R Up to 24X CD-RW Up to 24X



Technical Specifications – Storage

Access time

(typical reads, including

settling) **Power**

Random: DVD-ROM: 170 ms (typical), CD-ROM: 170 ms (typical) Full stroke: DVD-ROM: 320 ms (typical), CD-ROM: 320 ms (typical)

Source Slimline SATA DC power receptacle

DC Power Requirement 5 VDC ± 5%-100 mV ripple p-p DC Current 5 VDC (< 1000 mA typical, 1600 mA maximum)

Environmental conditions

(operating - non-condensing)

Temperature 41° to 122° F (5° to 50° C)

Relative Humidity 10% to 80%

Maximum Wet Bulb Temperature 84° F (29° C)

HP 9.5mm Slim DVD Writer Drive

9.5 mm height Height

Orientation Either horizontal or vertical

Interface type SATA/ATAPI

Dimensions (W x H x D) 5.04 x 0.37 x 5.0 in (128 x 9.5 x 127 mm) without bezel

Weight (max) Up to 0.31 lb (140 g) Without bezel

Write Speeds DVD-R DL - Up to 6X

DVD+R - Up to 8X DVD+RW - Up to 8X DVD+R DL - Up to 6X DVD-R - Up to 8X DVD-RW - Up to 6X CD-R - Up to 24X CD-RW - Up to 10X

DVD-RW. DVD+RW - Up to 8X **Read Speeds**

> DVD-R DL, DVD+R DL - Up to 8X DVD+R. DVD-R - Up to 8X DVD-ROM DL, DVD-ROM - Up to 8X CD-ROM, CD-R - Up to 24X

CD-RW - Up to 24X

Access time

(typical reads, including

settling)

Random DVD-ROM: 170 ms (typical), CD-ROM: 170 ms (typical) Full Stroke DVD-ROM: 320 ms (typical), CD-ROM: 320 ms (typical)

Stop Time 6 seconds (typical)

Source Slimline SATA DC power receptacle **Power**

> DC Power Requirement 5 VDC ± 5%-100 mV ripple p-p DC Current 5 VDC (< 1000 mA typical, 1600 mA maximum)

Environmental conditions (operating - non-condensing) Temperature 41° to 122° F (5° to 50° C)

Relative Humidity 10% to 80%

Maximum Wet Bulb Temperature 84° F (29° C)



Technical Specifications – Networking

NETWORKING AND COMMUNICATIONS

Intel® I219-LM 1 Gigabit Net	work Connection LOM (vPro®)
Connector	RJ-45
System Interface	PCI (Intel® proprietary) + SMBus
Data rates supported	10 Mbit/s operation (10BASE-T; IEEE 802.3i; IEEE 802.3 clauses 13-14)
	100 Mbit/s operation (100BASE-TX; IEEE 802.3u; IEEE 802.3 clauses 21-30)
	1000 Mbit/s operation (1000BASE-T; IEEE 802.3ab; IEEE 8023 clauses 40)
	Auto-Negotiation (Automatic Speed Selection)
	Full Duplex Operation at all Speeds, Half Duplex operation at 10 and 100 Mbit/s
IEEE Compliance	IEEE 802.1p QoS (Quality of Service) Support
	IEEE 802.1q VLAN support
	IEEE 802.3x Flow Control (IEEE 802.3 clauses 31-32; configurable)
	IEEE 802.3az EEE (Energy Efficient Ethernet)
Performance	TCP/IP/UDP Checksum Offload (configurable)
	Protocol Offload (ARP & NS)
	Large send offload and Giant send offload
	Receiving Side Scaling (Hash Mode Only)
	Jumbo Frame 9K
Power consumption	Cable Disconnection: 25mW
•	100Mbps Full Run: 450mW
	1000bp Full Run: 1000mW
	WoL Enable (S3/S4/S5): 50mW
	WoL Disable (S3/S4/S5): 25mW
Power	ACPI compliant – multiple power modes
Management	Situation-sensitive features reduce power consumption
_	Advanced link down power saving for reducing link down power consumption
Management Interface	Auto MDI/MDIX Crossover cable detection
IT Manageability	Wake-on-LAN from modern standby or sleep state (Magic Packet and Microsoft Wake-Up
3	Frame); Wake-on-LAN from off (Magic Packet only), Microsoft Windows Fast Startup must
	be disabled.
	PXE 2.1 Remote Boot
	Statistics Gathering (SNMP MIB II, Ethernet-like MIB, Ethernet MIB (802.3x, clause 30))
	Comprehensive diagnostic and configuration software suite
	Virtual Cable Doctor for Ethernet cable status
Security & Manageability	Intel® vPro® support with appropriate Intel® chipset components



Connector	RJ-45
System Interface	PCI (Intel proprietary) + SMBus
Data rates supported	1. 10 Mbit/s operation (10BASE-T; IEEE 802.3i; IEEE 802.3 clauses 13-14) 2. 100 Mbit/s operation (100BASE-TX; IEEE 802.3u; IEEE 802.3 clauses 21-30) 3. 1000 Mbit/s operation (1000BASE-T; IEEE 802.3ab; IEEE 802.3 clauses 40) 4. 2.5 Gbit/s operation (2.5GBASE-T; IEEE 802.3bz Clause 126) 5. Auto-Negotiation (Automatic Speed Selection) Full Duplex Operation at all Speeds, Half Duplex operation at 10 & 100 Mbit/s
IEEE Compliance	IEEE 802.1p QoS (Quality of Service) Support IEEE 802.1q VLAN support IEEE 802.3x Flow Control (IEEE 802.3 clauses 31-32; configurable) IEEE 802.3az EEE (Energy Efficient Ethernet) IEEE 802.3i 10BASE-T IEEE 802.3u 100BASE-TX IEEE 802.3ab 1000BAE-T IEEE 802.3bz 2.5GBASE-T
Performance	TCP/IP/UDP Checksum Offload (configurable) Protocol Offload (ARP & NS) Large send offload and Giant send offload Receiving Side Scaling(Hash Mode Only) Jumbo Frame 9K
Power consumption	Cable Disconnection: 25mW 100Mbps Full Run: 450mW 1000Mbp Full Run: 1000mW 2500Mbp Full Run: 4500mW WoL Enable(S3/S4/S5): 50mW WoL Disable(S3/S4/S5): 25mW
Power	ACPI compliant – multiple power modes
Management	Situation-sensitive features reduce power consumption Advanced link down power saving for reducing link down power consumption
Management Interface	Auto MDI/MDIX Crossover cable detection
IT Manageability	Wake-on-LAN from modern standby or sleep state (Magic Packet and Microsoft Wake-Up Frame); Wake-on-LAN from off (Magic Packet only) PXE 2.1 Remote Boot Statistics Gathering (SNMP MIB II, Ethernet-like MIB, Ethernet MIB (802.3x, clause 30)) Comprehensive diagnostic and configuration software suite Virtual Cable Doctor for Ethernet cable status



Technical Specifications – Networking

Realtek RTL8852CE 802.11ax 2x2 Wi-Fi 6E + Bluetooth® 5.3 Wireless Card¹

(802.11ax 2x2, supporting gigal	
Wireless LAN Standards	IEEE 802.11a
	IEEE 802.11b
	IEEE 802.11g
	IEEE 802.11n
	IEEE 802.11ac
	IEEE 802.11ax
	IEEE 802.11d
	IEEE 802.11e
	IEEE 802.11h
	IEEE 802.11i
	IEEE 802.11k
	ILLE GOZ.TTK
Interoperability	Wi-Fi certified
Frequency Band	802.11b/g/n/ax
	• 2.402 – 2.482 GHz
	802.11a/n/ac/ax
	• 5.15 – 5.25 GHz
	• 5.25 – 5.35 GHz
	• 5.47 – 5.725 GHz
	• 5.825 – 5.850 GHz
	• 5.955 – 6.415 GHz
	• 6.435 – 6.515 GHz
	• 6.535 – 6.875 GHz
	• 6.895 – 7.115 GHz
Data Rates	• 802.11b: 1, 2, 5.5, 11 Mbps
Data Rates	
	• 802.11g: 6, 9, 12, 18, 24, 36, 48, 54 Mbps
	• 802.11a: 6, 9, 12, 18, 24, 36, 48, 54 Mbps
	• 802.11n: MCS 0 ~ MCS 15, (20MHz, and 40MHz)
	• 802.11ac: MCS0 ~ MCS9, (20MHz, 40MHz, ,80MHz & 160MHz)
	• 802.11ax: MCS0 ~ MCS11, (20MHz, 40MHz, ,80MHz & 160MHz)
Modulation	Direct Sequence Spread Spectrum
	OFDM, BPSK, QPSK, CCK, 16-QAM, 64-QAM, 256-QAM, 1024QAM
Security ²	•IEEE and WiFi certified 64 / 128 bit WEP encryption for a/b/g mode only
	• AES-CCMP: 128 bit in hardware
	• 802.1x authentication
	WPA, WPA2: 802.1x. WPA-PSK, WPA2-PSK, TKIP, and AES.
	• WPA2 certification
	WPA3 (personal) certification
	• IEEE 802.11i
	• WAPI
	• EAP
Network Architecture Models	Ad-hoc (Peer to Peer)
	Infrastructure (Access Point Required)
Roaming	IEEE 802.11 compliant roaming between access points
Output Power ³	• 802.11b: +17dBm minimum
output i omci	• 802.11g: +16dBm minimum
	302.11g. 1 Toubil Hillingin



	 802.11a: +17dBm minimum 802.11n HT20(2.4GHz): +14dBm minimum 802.11n HT40(2.4GHz): +13dBm minimum 802.11n HT20(5GHz): +14dBm minimum 802.11n HT40(5GHz): +13dBm minimum 802.11ac VHT80(5GHz): +10dBm minimum 802.11ac VHT160(5GHz): +10dBm minimum 802.11ax HE40(2.4GHz): +12dBm minimum 802.11ax HE80(5GHz): +10dBm minimum 802.11ax HE160(5GHz): +10dBm minimum 802.11ax HE80(6GHz): +10dBm minimum 802.11ax HE80(6GHz): +10dBm minimum
Power Consumption	•Transmit mode:2.5 W •Receive mode:2 W •Idle mode (PSP) 180 mW (WLAN Associated) •Idle mode: 50 mW (WLAN unassociated) •Connected Standby/Modern Standby: 10mW •Radio disabled: 8 mW
Power Management	ACPI and PCI Express compliant power management 802.11 compliant power saving mode
Receiver Sensitivity[4]	802.11b, 1Mbps: -93.5dBm maximum 802.11b, 11Mbps: -84dBm maximum 802.11a/g, 6Mbps: -86dBm maximum 802.11a/g, 54Mbps: -72dBm maximum 802.11n, MCS07: -67dBm maximum 802.11n, MCS15: -64dBm maximum 802.11ac, MCS0(VHT80): -84dBm maximum 802.11ac, MCS9(VHT80): -59dBm maximum 802.11ac, MCS9(VHT160): -58.5dBm maximum •802.11ax, MCS11(HE40): -57dBm maximum •802.11ax, MCS11(HE80): -57dBm maximum •802.11ax, MCS11(HE80): -53.5dBm maximum
Antenna type	High efficiency antenna with spatial diversity Two embedded tri-band 2.4/5/6 GHz antennas are provided to the card to support WLAN MIMO communications and Bluetooth communications
Form Factor	PCI-Express M.2 MiniCard
Dimensions	1. Type 2230: 2.3 x 22.0 x 30.0 mm
Weight	1. Type 2230: 2.8g
Operating Voltage	3.3v +/- 9%
Temperature	Operating: 14° to 158° F (–10° to 70° C) Non-operating: –40° to 176° F (–40° to 80° C)
Humidity	Operating: 10% to 60% (non-condensing) Non-operating: 5% to 95% (non-condensing)
Altitude	Operating: 0 to 10,000 ft (3,048 m) Non-operating: 0 to 50,000 ft (15,240 m)
LED Activity	N/A



Bluetooth® Specification	4.0/4.1/4.2/5.0/5.1/5.2/5.3 Wireless Card Compliant
Frequency Band	2402 to 2480 MHz
Number of Available Channels	Legacy: 0~79 (1 MHz/CH) BLE: 0~39 (2 MHz/CH)
Data Rates and Throughput	Legacy: 3 Mbps data rate; throughput up to 2.17 Mbps BLE: 1 Mbps data rate; throughput up to 0.2 Mbps Legacy: Synchronous Connection Oriented links up to 3, 64 kbps, voice channels Legacy: Asynchronous Connection Less links 2178.1 kbps/177.1 kbps asymmetric (3-DH5 or 864 kbps symmetric (3-EV5)
Transmit Power	The Bluetooth component shall operate as a Class II Bluetooth device with a maximum transmit power of + 4 dBm for BR and EDR.
Power Consumption	Peak (Tx): 330 mW Peak (Rx): 230 mW Selective Suspend: 17 mW
Bluetooth® Software Supported Link Topology	Microsoft Windows Bluetooth Software
Power Management	Microsoft Windows ACPI, and USB Bus Support
Certifications	FCC (47 CFR) Part 15C/E, Section 15.247, 15.249, 15.407
	ETSI 300 328, ETSI 301 893, ETSI 303 687
Bluetooth® Profiles Supported	Bluetooth 4.1-ESR 5/6/7 Compliance LE Link Layer Ping LE Dual Mode LE Link Layer LE Low Duty Cycle Directed Advertising LE L2CAP Connection Oriented Channels Train Nudging & Interlaced Scan Bluetooth.2 ESR08 Compliance LE Secure Connection- Basic/Full LE Privacy 1.2 -Link Layer Privacy LE Privacy 1.2 -Extended Scanner Filter Policies LE Data Packet Length Extension FAX Profile (FAX) Basic Imaging Profile (BIP)2 Headset Profile (HSP) Hands Free Profile (HFP) Advanced Audio Distribution Profile (A2DP) Bluetooth 5.2 ESR9/10 Compliance LE Advertisement Extensions Channel Selection Algo Limited High Duty Cycle Non-Connectable Advertising 2Mbps LE LE Long Range Windows Bluetooth profiles support Bluetooth 5.3



- 1. Wi-Fi 6E requires a Wi-Fi 6E router, sold separately, to function in the 6GHz band. Availability of public wireless access points limited. Wi-Fi 6E is backwards compatible with prior 802.11 specs. And available in countries where Wi-Fi 6E is supported. Wi-Fi 6E is designed to support gigabit data rate when transferring files between two devices connected to the same router. Requires a wireless router, sold separately, that supports 80MHz and higher channels.
- 2. Check latest software/driver release for updates on supported security features.
- 3. The FCC has declared as of September 1, 2014 products that utilize passive scanning on channel 12/13 and are capable of transmitting must fully comply with requirements of 15.247 or otherwise disable those channels.
- 4. Receiver sensitivity is measured at a packet error rate of 8% for 802.11b (CKK modulation) and a packet error rate of 10% for 802.11a/g (OFDM modulation).

Intel® AX211 Wi-Fi 6E +Blue	etooth® 5.3 wireless card M.2 160MHz CNVi WW WLAN¹
Wireless LAN Standards	IEEE 802.11a
	IEEE 802.11b
	IEEE 802.11g
	IEEE 802.11n
	IEEE 802.11ac
	IEEE 802.11ax
	IEEE 802.11d
	IEEE 802.11e
	IEEE 802.11h
	IEEE 802.11i
	IEEE 802.11k
	IEEE 802.11r
	IEEE 802.11v
Interoperability	Wi-Fi® certified
Frequency Band	802.11b/g/n/ax
	• 2.402 – 2.482 GHz
	802.11a/n/ac/ax
	• 4.9 – 4.95 GHz (Japan)
	• 5.15 – 5.25 GHz
	• 5.25 – 5.35 GHz
	• 5.47 – 5.725 GHz
	• 5.825 – 5.850 GHz
	• 5.955 – 6.415 GHz
	• 6.435 – 6.515 GHz
	• 6.535 – 6.875 GHz
	• 6.895 – 7.115 GHz
Data Rates	• 802.11b: 1, 2, 5.5, 11 Mbps
	• 802.11g: 6, 9, 12, 18, 24, 36, 48, 54 Mbps
	• 802.11a: 6, 9, 12, 18, 24, 36, 48, 54 Mbps
	• 802.11n: max 300Mbps
	• 802.11ac: 1733Mbps
	• 802.11ax: max 2.4Gbps
Modulation	Direct Sequence Spread Spectrum
	OFDM, BPSK, QPSK, CCK, 16-QAM, 64-QAM, 256-QAM
	, 1024QAM
Security ²	• IEEE and Wi-Fi® compliant 64 / 128 bit WEP encryption for a/b/g mode only
	AES-CCMP: 128 bit in hardware
	• 802.1x authentication
	• WPA, WPA2: 802.1x. WPA-PSK, WPA2-PSK, TKIP, and AES.
	WPA2 certification
	WPA3 certification
	• IEEE 802.11i
	• WAPI



Network Architecture	Ad-hoc (Peer to Peer)
Models	
	Infrastructure (Access Point Required)
Roaming	IEEE 802.11 compliant roaming between access points
Output Power ³	• 802.11b: +17dBm minimum
•	• 802.11g: +16dBm minimum
	• 802.11a: +17dBm minimum
	• 802.11n HT20(2.4GHz): +14dBm minimum
	• 802.11n HT40(2.4GHz): +13dBm minimum
	• 802.11n HT20(5GHz): +14dBm minimum
	• 802.11n HT40(5GHz): +13dBm minimum
	• 802.11ac VHT80(5GHz): +10dBm minimum
	• 802.11ac VHT160(5GHz): +10dBm minimum
	• 802.11ax HE40(2.4GHz): +12dBm minimum
	• 802.11ax HE80(5GHz): +10dBm minimum
	• 802.11ax HE160(5GHz): +10dBm minimum
Power Consumption	• Transmit mode 2.0 W
	• Receive mode 1.6 W
	• Idle mode (PSP) 180 mW (WLAN Associated)
	• Idle mode 50 mW (WLAN unassociated)
	• Connected Standby 10mW
	• Radio disabled 8 mW
Power Management	ACPI and PCI Express compliant power management
1 ower rianagement	802.11 compliant power saving mode
Receiver Sensitivity ⁴	• 802.11b, 1Mbps: -93.5dBm maximum
neceiver sensitivity	•802.11b, 11Mbps: -84dBm maximum
	• 802.11a/g, 6Mbps: -86dBm maximum
	• 802.11a/g, 54Mbps: -72dBm maximum
	• 802.11n, MCS07: -67dBm maximum
	• 802.11n, MCS15: -64dBm maximum
	• 802.11ac, MCS0(VHT80): -84dBm maximum
	• 802.11ac, MCS9(VHT80): -59dBm maximum
	• 802.11ac, MCS9(VHT160): -58.5dBm maximum
	• 802.11ax, MCS11(HE40): -57dBm maximum
	• 802.11ax, MCS11(HE80): -54dBm maximum
	• 802.11ax, MCS11(HE160): -53.5dBm maximum
Antenna type	High efficiency antenna with spatial diversity, mounted in the display enclosure
Antenna type	night efficiency differing with spatial diversity, mounted in the display efficiosure
	Two embedded dual band 2.4/5/6 GHz antennas are provided to the card to support WLAN
	MIMO communications and Bluetooth communications
Form Factor	PCI-Express M.2 MiniCard
Dimensions	·
DIIIIGII2IOII2	1. Type 2230: 2.3 x 22.0 x 30.0 mm
M-!-ba	2. Type 1216: 1.67 x 12.0 x 16.0 mm
Weight	1. Type 2230: 2.8g
On a series a Male and	2. Type 1216: 1.3g
Operating Voltage	3.3v +/- 9%
Temperature	Operating: 14° to 158° F (–10° to 70° C)
	Non-operating: –40° to 176° F (–40° to 80° C)
Humidity	Operating: 10% to 90% (non-condensing)
	Non-operating: 5% to 95% (non-condensing)
Altitude	Operating: 0 to 10,000 ft (3,048 m)
	Non-operating: 0 to 50,000 ft (15,240 m)
LED Activity	LED Amber – Radio OFF; LED OFF – Radio ON



HP Integrated Module with Blue	etooth® 4.0/4.1/4.2/5.0/5.1/5.2/5.3 wireless card Technology
Bluetooth [®] Specification	4.0/4.1/4.2/5.0/5.1/5.2 5.3 wireless card Compliant
Frequency Band	2402 to 2480 MHz
Number of Available Channels	Legacy: 0~79 (1 MHz/CH) BLE: 0~39 (2 MHz/CH)
Data Rates and Throughput	Legacy: 3 Mbps data rate; throughput up to 2.17 Mbps BLE: 1 Mbps data rate; throughput up to 0.2 Mbps Legacy: Synchronous Connection Oriented links up to 3, 64 kbps, voice channels Legacy: Asynchronous Connection Less links 2178.1 kbps/177.1 kbps asymmetric (3-DH5) or 864 kbps symmetric (3-EV5)
Transmit Power	The Bluetooth component shall operate as a Class II Bluetooth device with a maximum transmit power of + 9.5 dBm for BR and EDR.
Power Consumption	Peak (Tx): 330 mW
	Peak (Rx): 230 mW
	Selective Suspend: 17 mW
Bluetooth° Software Supported Link Topology	Microsoft Windows Bluetooth Software
Power Management	Microsoft Windows ACPI, and USB Bus Support
Certifications	FCC (47 CFR) Part 15C, Section 15.247 & 15.249
Power Management Certifications	ETS 300 328, ETS 300 826 Low Voltage Directive IEC950
	UL, CSA, and CE Mark
Bluetooth® Profiles Supported	Bluetooth 4.1-ESR 5/6/7 Compliance LE Link Layer Ping LE Dual Mode LE Link Layer LE Low Duty Cycle Directed Advertising LE L2CAP Connection Oriented Channels Train Nudging & Interlaced Scan Bluetooth 4.2 ESR08 Compliance LE Secure Connection- Basic/Full LE Privacy 1.2 - Link Layer Privacy LE Privacy 1.2 - Extended Scanner Filter Policies LE Data Packet Length Extension FAX Profile (FAX) Basic Imaging Profile (BIP)2 Headset Profile (HSP) Hands Free Profile (HFP) Advanced Audio Distribution Profile (A2DP) Bluetooth 5.2 ESR9/10 Compliance LE Advertisement Extensions Channel Selection Algo Limited High Duty Cycle Non-Connectable Advertising 2Mbps LE LE Long Range



- 1. Wi-Fi 6E requires a Wi-Fi 6E router, sold separately, to function in the 6GHz band. Availability of public wireless access points limited. Wi-Fi 6E is backwards compatible with prior 802.11 specs. And available in countries where Wi-Fi 6E is supported. Wi-Fi 6E is designed to support gigabit data rate when transferring files between two devices connected to the same router. Requires a wireless router, sold separately, that supports 80MHz and higher channels.
- 2. Check latest software/driver release for updates on supported security features.
- 3. The FCC has declared as of September 1, 2014 products that utilize passive scanning on channel 12/13 and are capable of transmitting must fully comply with requirements of 15.247 or otherwise disable those channels.
- 4. Receiver sensitivity is measured at a packet error rate of 8% for 802.11b (CKK modulation) and a packet error rate of 10% for 802.11a/g (OFDM modulation).
- 5. Usage of the 6GHz band relies on Windows 11 Operating System support.

Wireless LAN Standards	IEEE 802.11a
	IEEE 802.11b
	IEEE 802.11g
	IEEE 802.11n
	IEEE 802.11ac
	IEEE 802.11ax
	IEEE 802.11d
	IEEE 802.11e
	IEEE 802.11h
	IEEE 802.11i
	IEEE 802.11k
	IEEE 802.11r
	IEEE 802.11v
Interoperability	Wi-Fi certified
Frequency Band	802.11b/g/n/ax
	• 2.402 – 2.482 GHz
	802.11a/n/ac/ax
	• 4.9 – 4.95 GHz (Japan)
	• 5.15 – 5.25 GHz
	• 5.25 – 5.35 GHz
	• 5.47 – 5.725 GHz
	• 5.825 – 5.850 GHz
	• 5.955 – 6.415 GHz
	• 6.435 – 6.515 GHz
	• 6.535 – 6.875 GHz
	• 6.895 – 7.115 GHz
Data Rates	• 802.11b: 1, 2, 5.5, 11 Mbps
	• 802.11g: 6, 9, 12, 18, 24, 36, 48, 54 Mbps
	• 802.11a: 6, 9, 12, 18, 24, 36, 48, 54 Mbps
	• 802.11n: max 300Mbps
	• 802.11ac: 1733Mbps
	• 802.11ax: max 2.4Gbps
Modulation	Direct Sequence Spread Spectrum
	OFDM, BPSK, QPSK, CCK, 16-QAM, 64-QAM, 256-QAM
	, 1024QAM
Security ²	• IEEE and WiFi compliant 64 / 128 bit WEP encryption for a/b/g mode only
-	AES-CCMP: 128 bit in hardware
	802.1x authentication
	• WPA, WPA2: 802.1x. WPA-PSK, WPA2-PSK, TKIP, and AES.
	WPA2 certification
	WPA3 certification



	- IEEE 002 11;
	• IEEE 802.11i
N I A .I	• WAPI
Network Architecture	Ad-hoc (Peer to Peer)
Models	Infrastructure (Access Point Required)
Roaming	IEEE 802.11 compliant roaming between access points
Output Power ³	• 802.11b: +17dBm minimum
	• 802.11g: +16dBm minimum
	• 802.11a: +17dBm minimum
	• 802.11n HT20(2.4GHz): +14dBm minimum
	• 802.11n HT40(2.4GHz): +13dBm minimum
	• 802.11n HT20(5GHz): +14dBm minimum
	• 802.11n HT40(5GHz): +13dBm minimum
	• 802.11ac VHT80(5GHz): +10dBm minimum
	• 802.11ac VHT160(5GHz): +10dBm minimum
	• 802.11ax HE40(2.4GHz): +12dBm minimum
	• 802.11ax HE80(5GHz): +10dBm minimum
	• 802.11ax HE160(5GHz): +10dBm minimum
Power Consumption	• Transmit mode 2.0 W
	• Receive mode 1.6 W
	• Idle mode (PSP) 180 mW (WLAN Associated)
	• Idle mode 50 mW (WLAN unassociated)
	Connected Standby 10mW
	Radio disabled 8 mW
Power Management	ACPI and PCI Express compliant power management
	802.11 compliant power saving mode
Receiver Sensitivity ⁴	•802.11b, 1Mbps: -93.5dBm maximum
	•802.11b, 11Mbps: -84dBm maximum
	• 802.11a/g, 6Mbps: -86dBm maximum
	• 802.11a/g, 54Mbps: -72dBm maximum
	• 802.11n, MCS07: -67dBm maximum
	• 802.11n, MCS15: -64dBm maximum
	• 802.11ac, MCS0(VHT80): -84dBm maximum
	• 802.11ac, MCS9(VHT80): -59dBm maximum
	• 802.11ac, MCS9(VHT160): -58.5dBm maximum
	•802.11ax, MCS11(HE40): -57dBm maximum
	•802.11ax, MCS11(HE80): -54dBm maximum
	•802.11ax, MCS11(HE160): -53.5dBm maximum
Antenna type	High efficiency antenna with spatial diversity, mounted in the display enclosure
	The combadded deal band 2.4/5/5/5/15 automore are availed to the country available
	Two embedded dual band 2.4/5/6 GHz antennas are provided to the card to support WLAN
Form Fostor	MIMO communications and Bluetooth communications
Form Factor	PCI-Express M.2 MiniCard
Dimensions	1. Type 2230: 2.3 x 22.0 x 30.0 mm
M-2-L-4	2. Type 1216: 1.67 x 12.0 x 16.0 mm
Weight	1. Type 2230: 2.8g
On a wating Walter as	2. Type 1216: 1.3g
Operating Voltage	3.3v +/- 9%
Temperature	Operating: 14° to 158° F (-10° to 70° C)
	Non-operating: -40° to 176° F (-40° to 80° C)
Humidity	Operating: 10% to 90% (non-condensing)
	Non-operating: 5% to 95% (non-condensing)
Altitude	Operating: 0 to 10,000 ft (3,048 m)
	Non-operating: 0 to 50,000 ft (15,240 m)
LED Activity	LED Amber – Radio OFF; LED OFF – Radio ON



Bluetooth® Specification	4.0/4.1/4.2/5.0/5.1/5.2/5.3 wireless card Compliant
Frequency Band	2402 to 2480 MHz
Number of Available Channels	Legacy: 0~79 (1 MHz/CH) BLE: 0~39 (2 MHz/CH)
Data Rates and Throughput	Legacy: 3 Mbps data rate; throughput up to 2.17 Mbps BLE: 1 Mbps data rate; throughput up to 0.2 Mbps Legacy: Synchronous Connection Oriented links up to 3, 64 kbps, voice channels Legacy: Asynchronous Connection Less links 2178.1 kbps/177.1 kbps asymmetric (3-DH5 or 864 kbps symmetric (3-EV5)
Transmit Power	The Bluetooth component shall operate as a Class II Bluetooth device with a maximum transmit power of + 9.5 dBm for BR and EDR.
Power Consumption	Peak (Tx): 330 mW
	Peak (Rx): 230 mW
	Selective Suspend: 17 mW
Bluetooth° Software Supported Link Topology	Microsoft Windows Bluetooth Software
Power Management	Microsoft Windows ACPI, and USB Bus Support
Certifications	FCC (47 CFR) Part 15C, Section 15.247 & 15.249
Power Management Certifications	ETS 300 328, ETS 300 826 Low Voltage Directive IEC950
	UL, CSA, and CE Mark
Bluetooth® Profiles Supported	Bluetooth 4.1-ESR 5/6/7 Compliance LE Link Layer Ping LE Dual Mode LE Link Layer LE Low Duty Cycle Directed Advertising LE L2CAP Connection Oriented Channels Train Nudging & Interlaced Scan Bluetooth 4.2 ESR08 Compliance LE Secure Connection- Basic/Full LE Privacy 1.2 -Link Layer Privacy LE Privacy 1.2 -Extended Scanner Filter Policies LE Data Packet Length Extension FAX Profile (FAX) Basic Imaging Profile (BIP)2 Headset Profile (HFP) Advanced Audio Distribution Profile (A2DP) Bluetooth 5.2 ESR9/10 Compliance LE Advertisement Extensions Channel Selection Algo Limited High Duty Cycle Non-Connectable Advertising 2Mbps LE LE Long Range



- 1. Wi-Fi 6E requires a Wi-Fi 6E router, sold separately, to function in the 6GHz band. Availability of public wireless access points limited. Wi-Fi 6E is backwards compatible with prior 802.11 specs. And available in countries where Wi-Fi 6E is supported. Wi-Fi 6E is designed to support gigabit data rate when transferring files between two devices connected to the same router. Requires a wireless router, sold separately, that supports 80MHz and higher channels.
- 2. Check latest software/driver release for updates on supported security features.
- 3. The FCC has declared as of September 1, 2014 products that utilize passive scanning on channel 12/13 and are capable of transmitting must fully comply with requirements of 15.247 or otherwise disable those channels.
- 4. Receiver sensitivity is measured at a packet error rate of 8% for 802.11b (CKK modulation) and a packet error rate of 10% for 802.11a/g (OFDM modulation).
- 5. Usage of the 6GHz band relies on Windows 11 Operating System support.

	.11ax 2x2 Wi-Fi™ + Bluetooth® 5.4 Wireless Card	
(802.11ax 2x2, supporting gi	igabit data rate)¹	
Wireless LAN Standards	IEEE 802.11a	
	IEEE 802.11b	
	IEEE 802.11g	
	IEEE 802.11n	
	IEEE 802.11ac	
	IEEE 802.11ax	
	IEEE 802.11d	
	IEEE 802.11e	
	IEEE 802.11h	
	IEEE 802.11i	
	IEEE 802.11k	
	IEEE 802.11r	
	IEEE 802.11v	
Interoperability	Wi-Fi certified modules	
Frequency Band	802.11b/g/n/ax	
	•2.402 – 2.482 GHz	
	802.11a/n/ac/ax	
	•4.9 – 4.95 GHz (Japan)	
	•5.15 – 5.25 GHz	
	•5.25 – 5.35 GHz	
	•5.47 – 5.725 GHz	
	•5.825 – 5.850 GHz	
Data Rates	•802.11b: 1, 2, 5.5, 11 Mbps	
	•802.11g: 6, 9, 12, 18, 24, 36, 48, 54 Mbps	
	•802.11a: 6, 9, 12, 18, 24, 36, 48, 54 Mbps	
	•802.11n: max 300Mbps	
	•802.11ac: max 866.7Mbps	
	• 802.11ax: max 1201Mbps	
Modulation	Direct Sequence Spread Spectrum, OFDM,	
	BPSK, QPSK, CCK, 16-QAM, 64-QAM, 256-QAM, 1024QAM	
Security ²	•IEEE and WiFi certified 64 / 128 bit WEP encryption for a/b/g mode only	
	•AES-CCMP: 128 bit in hardware	
	•802.1x authentication	
	•WPA, WPA2: 802.1x. WPA-PSK, WPA2-PSK, TKIP, and AES.	
	•WPA2 certification	
	•WPA3 certification	
	•IEEE 802.11i	
	•WAPI	



Network Architecture Models	Ad-hoc (Peer to Peer)		
	Infrastructure (Access Point Required)		
Roaming	IEEE 802.11 compliant roaming between access points		
Output Power ³	 802.11b: +18.5dBm minimum 802.11g: +17.5dBm minimum 802.11a: +18.5dBm minimum 802.11n HT20(2.4GHz): +15.5dBm minimum 802.11n HT40(2.4GHz): +14.5dBm minimum 802.11n HT20(5GHz): +15.5dBm minimum 802.11n HT40(5GHz): +14.5dBm minimum 802.11ac VHT80(5GHz): +11.5dBm minimum 802.11ax HE40(2.4GHz): +10dBm minimum 802.11ax HE80(5GHz): +10dBm minimum 		
Power Consumption	•Transmit mode: 2.5 W •Receive mode: 2 W •Idle mode (PSP): 180 mW (WLAN Associated) •Idle mode: 50 mW (WLAN unassociated) •Connected Standby/Modern Standby: 10mW •Radio disabled: 8 mW		
Power Management	ACPI and PCI Express compliant power management 802.11 compliant power saving mode		
Receiver Sensitivity ⁴	802.11b, 1Mbps: -93.5dBm maximum 802.11b, 11Mbps: -84dBm maximum 802.11a/g, 6Mbps: -86dBm maximum 802.11a/g, 54Mbps: -72dBm maximum 802.11n, MCS07: -67dBm maximum 802.11n, MCS15: -64dBm maximum 802.11ac, MCS0: -84dBm maximum 802.11ac, MCS9: -59dBm maximum •802.11ax, MCS11(HE40): -57dBm maximum •802.11ax, MCS11(HE40): -57dBm maximum		
Antenna type	High efficiency antenna with spatial diversity. Two embedded dual band 2.4/5 GHz antennas are provided to the card to support WLAN MIMO communications and Bluetooth communications		
Form Factor	PCI-Express M.2 MiniCard		
Dimensions	1. Type 2230: 2.4 x 22.0 x 30.0 mm		
Weight	1. Type 2230: 2.8g		
Operating Voltage	3.3v +/- 9%		
Temperature	Operating: 14° to 158° F (–10° to 70° C) Non-operating: –40° to 176° F (–40° to 80° C)		
Humidity	Operating: 10% to 90% (non-condensing) Non-operating: 5% to 95% (non-condensing)		
Altitude	Operating: 0 to 10,000 ft (3,048 m) Non-operating: 0 to 50,000 ft (15,240 m)		



LED Activity	LED Amber – Radio OFF;
	LED OFF – Radio ON

HP Integrated Module with Blue	etooth® 4.0/4.1/4.2/5.0/5.1/5.2/5.3/5.4 Wireless Card Technology		
Bluetooth® Specification	4.0/4.1/4.2/5.0/5.1/5.2/5.3/5.4 wireless card compliant		
Frequency Band	·		
Number of Available Channels	2402 to 2480 MHz Legacy: 0~79 (1 MHz/CH)		
Number of Available Channels	BLE: 0~39 (2 MHz/CH)		
Data Rates and Throughput	Legacy: 3 Mbps data rate; throughput up to 2.17 Mbps		
	BLE: 1 Mbps data rate; throughput up to 0.2 Mbps Legacy: Synchronous Connection Oriented links up to 3, 64 kbps, voice channels		
	Legacy: Asynchronous Connection Oriented tinks up to 3, 64 kbps, voice channels Legacy: Asynchronous Connection Less links 2178.1 kbps/177.1 kbps asymmetric (3-DH5)		
	or 864 kbps symmetric (3-EV5)		
Transmit Power			
i ransmit Power	The Bluetooth component shall operate as a Class II Bluetooth device with a maximum transmit power of + 4 dBm for BR and EDR.		
	· ·		
Power Consumption	Peak (Tx): 330 mW		
	Peak (Rx): 230 mW Selective Suspend: 17 mW		
Bluetooth® Software Supported	Microsoft Windows Bluetooth Software		
Link Topology	Min and fill Windows ACDI and LUCD Day Constant		
Power Management	Microsoft Windows ACPI, and USB Bus Support		
Certifications	FCC (47 CFR) Part 15C/E, Section 15.247, 15.249		
	ETSI 300 328, ETSI 301 893		
Bluetooth® Profiles Supported	Bluetooth 4.1-ESR 5/6/7 Compliance		
	LE Link Layer Ping		
	LE Dual Mode		
	LE Link Layer LE Low Duty Cycle Directed Advertising		
	LE L2CAP Connection Oriented Channels		
	Train Nudging & Interlaced Scan		
	Bluetooth 4.2 ESR08 Compliance		
	LE Secure Connection- Basic/Full		
	LE Privacy 1.2 –Link Layer Privacy		
	LE Privacy 1.2 –Extended Scanner Filter Policies		
	LE Data Packet Length Extension FAX Profile (FAX)		
	Basic Imaging Profile (BIP)2		
	Headset Profile (HSP)		
	Hands Free Profile (HFP)		
	Advanced Audio Distribution Profile (A2DP)		
	Bluetooth 5.1		
	ESR9/10 Compliance		
	LE Advertisement Extensions		
	Channel Selection Algo		
	Limited High Duty Cycle Non-Connectable Advertising 2Mbps LE		
	LE Long Range		
	LE Long Range		



- 1. Wi-Fi 6 is designed to support gigabit data rate when transferring files between two devices connected to the same router. Requires a wireless router, sold separately, that supports 80MHz and higher channels.
- Wireless access point and Internet service required and sold separately. Availability of public wireless access points limited. Wi-Fi 6 (802.11ax) is backwards compatible with prior 802.11 specs.
- 2. The FCC has declared as of September 1, 2014 products that utilize passive scanning on channel 12/13 and are capable of transmitting must fully comply with requirements of 15.247 or otherwise disable those channels.
- 3. 1. Check latest software/driver release for updates on supported security features.
- 4. Receiver sensitivity is measured at a packet error rate of 8% for 802.11b (CKK modulation) and a packet error rate of 10% for 802.11a/g (OFDM modulation).



Technical Specifications – Input/Output Devices

I/O DEVICES

Physical Characteristics	Keys	104, 105, 107, 109 layout (depending upon country)	
	Dimensions (LxWxH)	17.34 x 5.68 x 0.78in (440.6 x 144.5 x 1.98 cm)	
	Weight	1.32 lb (598g)	
Electrical	Operating voltage	5 VDC, +/-5%	
	Power consumption	100mA (All LED on)	
	System interface	USB Type A plug connector	
	ESD	Contact Discharge: 8 KV Air Discharge: 12.5 KV	
	EMI - RFI	Conforms to FCC rules for a Class B computing device	
Mechanical	Keycaps	Low-profile design	
	Switch actuation	60±10g nominal peak force with tactile feedback	
	Switch life	10 million keystrokes (Life tester)	
	Switch type	Contamination-resistant switch membrane	
	Key-leveling mechanisms	For all double-wide and greater-length keys	
	Cable length	6 ft (1.8 m)	
Environmental	Acoustics	43-dBA maximum sound pressure level	
	Operating temperature	50° to 122° F (10° to 50° C)	
	Non-operating temperature	-22° to 140° F (-30° to 60° C)	
	Operating humidity	10% to 90% (non-condensing at ambient)	
	Non-operating humidity	20% to 80% (non-condensing at ambient)	
	Operating shock	40 g, six surfaces	
	Non-operating shock	80 g, six surfaces	
	Operating vibration	2-g peak acceleration	
	Non-operating vibration	4-g peak acceleration	
	Drop (out of box)	26 in (66 cm) on carpet, six-drop sequence	
	Drop (in box)	30 in (76.2 cm) on concrete, 16-drop sequence	
Approvals	CE Marking, TUV, EAC, FCC, cUL	.us/CSAus, ICES, RCM, VCCI, KCC, BSMI	
Ergonomic compliance	ISO 9241-4, TUVGS		



HP 125 v2 AntiMicrobial W	Vired Keyboard (China only)				
Physical Characteristics	Keys	104/105/107/109layout (depending upon country)			
	Dimensions (L x W x H)	436 x 138 x20.7 mm			
	Weight	471g			
Electrical	Operating voltage	5V +- 5%			
	Power consumption	50mA			
	System interface	USB Type A plug connector			
	ESD	Contact Discharge: 8 KV Air Discharge: 12.5 KV			
	EMI - RFI	Conforms to FCC rules for a Class B computing device			
Mechanical	Keycaps	Low-profile design			
	Switch actuation	55±10g nominal peak force with tactile feedback			
	Switch life	10 million keystrokes (Life tester)			
	Switch type	Contamination-resistant switch membrane			
	Key-leveling mechanisms	For all double-wide and greater-length keys			
	Cable length	1.8 m			
Environmental	Acoustics	43-dBA maximum sound pressure level			
	Operating temperature	50° to 122° F (10° to 50° C)			
	Non-operating temperature	-4° to 149° F (-20° to 65° C)			
	Operating humidity	10% to 95% (non-condensing at ambient)			
	Non-operating humidity	0% to 95% (non-condensing at ambient)			
	Operating shock	40 g, six surfaces			
	Non-operating shock	80 g, six surfaces			
	Operating vibration	2-g peak acceleration			
	Non-operating vibration	4-g peak acceleration			
	Drop (out of box)	26 in (66 cm) on carpet, six-drop sequence			
	Drop (in box)	30 in (76.2 cm) on concrete, 16-drop sequence			
Approvals	UL, cUL, FCC, CE, TUV GS, VCCI,	BSMI, RCM, KCC, USB-IF, WHQL, EN/IEC 60601-1			
Ergonomic compliance	ANSI HFS 100, ISO 9241-4, and	ANSI HFS 100, ISO 9241-4, and TUVGS			



HP Wired Desktop 320K v	2 Keyboard				
Physical Characteristics	Keys	104, 105, 107	104, 105, 107,109 layouts		
	Dimensions(L x W x H)	18.86*4.55*0	18.86*4.55*0.66 in (426.2 x 110.9 x 16.7 mm)		
	Weight	1.00 lb(452g)			
Electrical	Operating voltage	5 VDC, +/-5%	5 VDC, +/-5%		
	Power consumption	50 mA Max (A	50 mA Max (All LED on)		
	System interface	USB Port	USB Port		
	ESD	Contact Disch	arge: 8 KV Air Discharge:	15 KV (Class B)	
	EMI - RFI		ndard EN 55022: 2006+A Part 15 Class B	1: 2007, Class B.	
Mechanical	Keycaps	2.0mm +/-0.2	2mm at 120gf Key travel		
Environmental	Operating temperature	10° C to 90° C			
	Non-operating temperature	-30° C to 95°	С		
	Operating humidity	N/A			
	Non-operating humidity	10% to 90% (non-condensing at ambie	ent)	
	Operating shock	N/A			
	Non-operating shock	Sample size: Condition: Sal Axis: X, Y, Z an operation. Number of Pulse durat Velocity ch ii. Trapezoida Operational Sample size: Condition: Sal Orientation: All Top. Configuration Number of sh Minimum fair to find margir Velocity chan 20 <m<40lb.< td=""><td>mple power off. xis (all 6 faces) – sample of shocks: 1 shock/face. tion: < 3 ms ange: 50lps (inch-per-sector) I Shock- Transportation Engle power off. All six faces: Front, Rear, Lettor: As intended for shipmer ocks: 1 shock/face. ed acceleration: 30G's. Ten.</td><td>normal mode of cond)- 65lps desired. Environment, Non- eft, Right, Bottom, and</td></m<40lb.<>	mple power off. xis (all 6 faces) – sample of shocks: 1 shock/face. tion: < 3 ms ange: 50lps (inch-per-sector) I Shock- Transportation Engle power off. All six faces: Front, Rear, Lettor: As intended for shipmer ocks: 1 shock/face. ed acceleration: 30G's. Ten.	normal mode of cond)- 65lps desired. Environment, Non- eft, Right, Bottom, and	
		Frequency (Hz)	Slope (dB/oct)	PSD (g²/Hz)	
		5-350	0	0.0001	
	Operating vibration	350-500	-6	-	
		500		0.00005	
		(~0.21G _{nms})			
		Total Test time: 10 minutes			



		Frequency (Hz)	Slope (dB/oct)	PSD (g²/Hz)
		5.100	0	0.015
	Non-operating vibration	100-137	-6	-
		137-350	0	0.008
		350-500	-6	-
		500	-	0.0039
	Drop (out of box)	76cm on carp	et, six-drop sequence	
	Drop (in box)	10 times drop including 6 faces, one corner and 3 edges on r surface. Drop Height: 91cm		
Approvals	CB, CE, FCC, ICES, EAC, NOM-N	NYCE SCT, RCM, BIS, VCCI, KC, BSMI		
Ergonomic compliance	TUVGS			

HP 725 Multi-Device Rech	argeable Wireless Keyboard	
Physical Characteristics	Keys	US-109 Keys POD-110 Keys JP-114 Keys LA-110 Keys
	Dimensions (LxWxH)	420.47 x 120.7 x 17.66(mm); 16.56 x 4.75 x 0.7(in)
	Weight	1.1lb; 499g
Electrical	Operating voltage	2.5V~3.8V
	Power consumption	2.4G Active=0.833mA Idle=0.065mA Sleep=0.03mA Power off=0.006mA BLE Active=0.414mA Idle=0.048 Sleep=0.03mA Power off=0.006mA
	System Interface	2.4GHz Wireless +Bluetooth 5.3
	ESD	4kV, Contact Discharge 8kV, Air Discharge
	EMI - RFI	-3dB
Mechanical	Key Structure (Switch type and feeling) (Plunger,, Scissor, Mechanical)	Scissor, 2.0mm ± 0.3mm low profile key travel
	Key actuation	Contact Point: 1.1±0.4mm
	Key life	10 million keystrokes (Life tester)
	Key structure type	Scissor
	Key-leveling mechanisms	balance bar
Environmental	Operating temperature	-29°C ~ 60°C
	Non-operating temperature	-20°C ~ 65°C
	Operating humidity	N/A
	Non-operating humidity	0-95%RH



	Operating shock	40G, 2ms, 1 impact on the \pm X, \pm Y, and \pm Z axes, with a total of 6 impacts		
	Non-operating shock	240G, 2ms, 1 impact on the \pm X, \pm Y, and \pm Z axes, with a total of 6 impacts		
	Operating vibration	N/A		
	Non-operating vibration	Frequency: 5-55-5 (Hz), Amplitude: 2mm, Vibration direction: X, Y, Z, three axes in total, Cycle time: 3 minutes/CYCLE, Number of cycles: 10 times, Test time: 30 minutes/axis, total 90 minutes		
	Drop (out of box)	6 faces & 4 corners, 76cm		
	Drop (in box)	1 corner, 3 edge, 6 flat		
Approvals	MDA; BSMI; NCC; SRRC; SIRIM; TRA; EAC; ICASA; UKCA; KCC; TUV; CTqatar; RoHS; Subtel; NKRZI			

HP Wired Desktop 320M M	louse	
Physical Characteristics	Keys	Left/right key
	Dimensions(L x W x H)	4.09 x2.50 x 1.40 in (103.8x 63.4 x 35.5 mm)
	Weight	0.16 lb(72g)
Electrical	Operating voltage	5 VDC, +/-0.25V
	Power consumption	100 mA Max
	System interface	USB Port
	ESD	Contact Discharge: 8 KV Air Discharge: 15 KV (Class B)
	EMI - RFI	European Standard EN 55022: 2006+A1: 2007, Class B. FCC/CFR 47: Part 15 Class B
Mechanical	Keycaps	0.3mm key travel
	Key actuation	75±20g
	Key life	1million cycles
	Key structure type	Tact Switch
	Key-leveling mechanisms	N/A
Environmental	Operating temperature	10° to 90° C
	Non-operating temperature	-30° C to 95° C
	Operating humidity	N/A
	Non-operating humidity	10% to 90% (non-condensing at ambient)
	Operating shock	N/A
	Non-operating shock	i. Half-Sine Shock – End-Use Handling, Non-Operational Sample size: 5pcs. Condition: Sample power off. Axis: X, Y, Z axis (all 6 faces) – sample normal mode of operation. Number of shocks: 1 shock/face. Pulse duration: < 3 ms Velocity change: 50lps (inch-per-second)- 65lps desired.



		ii. Trapezoidal Shock- Transportation Environment, Non-Operational Sample size: 5pcs. Condition: Sample power off. Orientation: All six faces: Front, Rear, Left, Right, Bottom, and Top. Configuration: As intended for shipment Number of shocks: 1 shock/face. Minimum faired acceleration: 30G's. Test also at 40 and 50G's to find margin. Velocity change: 266lps (inch-per-second) for product mass (m) 20 <m<40lb.< th=""></m<40lb.<>				
		Frequency (Hz) Slope (dB/oct) PSD (g²/Hz)				
		5-350	0	0.0001		
	Operating vibration	350-500	-6	-		
	a processing transfer	500	-	0.00005		
		(~0.21G _{nms})				
		Total Test time: 10 minutes				
		Frequency (Hz)	Slope (dB/oct)	PSD (g²/Hz)		
		5.100	0	0.015		
	Non-operating vibration	100-137	-6	-		
	l species	137-350	0	0.008		
		350-500	-6	-		
		500	-	0.0039		
	Drop (out of box)	76cm on carp	et, six-drop sequence			
	Drop (in box)	N/A				
Approvals	CB, CE, FCC, cULus, ICES, EAC, NO	M-NYCE SCT,	RCM, VCCI, KC, BSMI			
Ergonomic compliance	TUVGS					



HP USB 125 Antimicrobia	l (China only) / 128 Laser Mouse	
Dimensions (H x L x W)	112 x 63 x 36.2 mm (L x W x H)	
Weight	85 g	
Environmental	Operating temperature	50° to 122° F (10° to 50° C)
	Non-operating temperature	-22° to 140° F (-30° to 60° C)
	Operating humidity	10% to 90% (non-condensing at ambient)
	Non-operating humidity	20% to 80% (non-condensing at ambient)
	Operating shock	40 g, six surfaces
	Non-operating shock	80 g, six surfaces
	Operating vibration	2-g peak acceleration
	Non-operating vibration	4-g peak acceleration
Electrical	Operating voltage	5 VDC, +/-5%
	Power consumption (typical)	100mA
	Resolution	1,200 DPI
	Sensor	Optical/ Laser USB mouse sensor
	Tracking speed	30 inch/sec (max)
	Tracking acceleration	8G(max), 1G=9.8m/s2
Mechanical	Connector	USB
	Cable length	6 ft (1.8 m)
	Color	Jack Black
Regulatory approvals	Compliant	UL, FCC, CE Mark, TUV GS, VCCI, BSMI, RCM, KCC, EAC



Technical Specifications – Input/Output Devices

Dimensions (HxLxW)	114.89 x 73.26 x 39.86 (mm);	4.52 x 2.88 x 1.57 (in)							
Weight		90.1 (g); 0.2 (lb)							
Environmental	Operating temperature	-29°C ~ 60°C							
	Non-operating temperature	-20°C ~ 65°C							
	Operating humidity	N/A							
	Non-operating humidity	0-95%RH							
	Operating shock	40G, 2ms, 1 impact on the \pm X, \pm Y, and \pm Z axes, with a total of 6 impacts							
	Non-operating shock	240G, 2ms, 1 impact on the \pm X, \pm Y, and \pm Z axes, with a total of 6 impacts							
	Operating vibration	N/A							
	Non-operating vibration	Frequency: 5-55-5 (Hz), Amplitude: 2mm, Vibration direction: X, Y, Z, three axes in total, Cycle time: 3 minutes/CYCLE, Number of cycles: 10 times, Test time: 30 minutes/axis, total 90 minutes							
	Operating voltage	2.5V~3.8V							
	Power consumption (typical)	2.4G Active=1.126mA Idle=0.108mA Sleep=0.042mA Power off=0.007mA BLE Active=1.057mA Idle=0.102mA Sleep=0.044mA Power off=0.005mA							
Electrical	Resolution	1,200 DPI (Default) Range: 800->1200 (default)->1600->2400->3600->4000 DPI Adjustable by HPX (or HPAC) from 800 to 4000, every 50 dpi per step							
	Sensor	PAW3220DB							
	Tracking speed (Report rate)	125Hz							
	Tracking acceleration	2.4GHz Wireless and Bluetooth							
Mechanical	Color	Black							
Regulatory approvals	Compliant	CB; FCC; IC; RCM; WPC; NTC; IMDA; BSMI; NCC; SRRC; SIRIM; TRA; EAC; ICASA; UKCA; KCC; TUV; RATEL; IFETEL; BIS; MOICT; iCTqatar; RoHS; Subtel; NKRZI							



Technical Specifications – Audio/Multimedia

AUDIO/MULTIMEDIA

HP ProDesk 4 Mini G1i Desktop AI PC

Type Integrated

HD Stereo Codec Realtek ALC3252

Audio I/O Ports Front: Headset connector supports a CTIA and OMTP headset and is retaskable as a Line-in, Line-

out, Microphone-in or Headphone-out port

Internal Speaker Amplifier 2W class D mono amplifier for the internal speaker only. External speakers must be powered

Multi-streaming Capable Playback multi-streaming can be enabled in the audio control panel to allow independent audio

streams to be sent to/from the front jacks or integrated speaker.

Sampling Supports resolutions from 16 to 24-bit; 44.1 kHz

to 192 kHz for DAC and ADC

Wavetable Syntheses Yes - Uses OS soft wavetable

Analog Audio Yes

of Channels on Line-Out Stereo (Left & Right channels)

Internal Speaker Yes

HP ProDesk 4 SFF G1i Desktop AI PC

Type Integrated

HD Stereo Codec Realtek ALC3252

Audio I/O Ports Front: Headset connector supports a CTIA and OMTP headset and is retaskable as a Line-in, Line-

out, Microphone-in or Headphone-out port

Rear: Audio line-in/line-out jack connector*, 3.5mm and support stereo output and retasking

Internal Speaker Amplifier 2W class D mono amplifier for the internal speaker only. External speakers must be powered

Multi-streaming Capable Playback multi-streaming can be enabled in the audio control panel to allow independent audio

streams to be sent to/from the front and rear jacks or integrated speaker.

Sampling Supports resolutions from 16 to 24-bit; 44.1 kHz to 192 kHz for DAC and ADC

Wavetable Syntheses Yes - Uses OS soft wavetable

Analog Audio Yes

of Channels on Line-Out Stereo (Left & Right channels)

Internal Speaker Yes

*NOTE: System default is line-out. Line-in / Line-out can be adjusted through the audio setting



Technical Specifications – Audio/Multimedia

HP ProDesk 4 Tower G1i / G1i E Desktop AI PC

Type Integrated

HD Stereo Codec Realtek ALC3252

Audio I/O Ports Front: Headset connector supports a CTIA and OMTP headset and is retaskable as a Line-in, Line-

out, Microphone-in or Headphone-out port

Rear: Audio line-in/line-out jack connector*, 3.5mm and support stereo output and retasking

Internal Speaker Amplifier 2W class D mono amplifier for the internal speaker only. External speakers must be powered

Multi-streaming Capable Playback multi-streaming can be enabled in the audio control panel to allow independent audio

streams to be sent to/from the front and rear jacks or integrated speaker.

Sampling Supports resolutions from 16 to 24-bit; 44.1 kHz to 192 kHz for DAC and ADC

Wavetable Syntheses Yes - Uses OS soft wavetable

Analog Audio Yes

of Channels on Line-Out Stereo (Left & Right channels)

Internal Speaker Yes

*NOTE: System default is line-out. Line-in / Line-out can be adjusted through the audio setting

HP ProStudio 4 All-in-One G1i 23.8-inch Desktop AI PC

Type Integrated

HD Stereo Codec Realtek ALC3274

Audio I/O Ports Down facing 3.5mm headset connector supports an OMTP or CTIA style headset and is re-taskable

as a Line-in, Line-out, Microphone-in or Headphone-out port

Internal Speaker Amplifier 2W per channel class D stereo amplifier for the internal speakers only

Multi-streaming Capable Playback multi-streaming allows independent audio streams to be sent to/from the side jack and

integrated speakers.

Supports resolutions from 16 to 24-bit; 44.1 kHz to 192 kHz for DAC and ADC

Wavetable Syntheses Yes – Uses OS Soft Wavetable

Analog Audio Yes

Internal Speaker Yes - Stereo

INTEGRATED WEBCAM AND MICROPHONE

Optional integrated 5 MP RGB webcam & microphone; maximum resolution of 2592 x 1944
Optional integrated 5 MP RGB webcam with IR sensor, ISP+, & microphone; maximum resolution of 2592 x 1944 (Supports Windows Hello and human presence detection)



Technical Specifications – Power

POWER

	<u>Mini</u>	<u>SFF</u>	<u>TWR</u>	<u>AiO</u>	
External Power Supplies ¹	90W EPS, active PFC, 88% average efficiency at 115V & 89% at 230Vac 100W EPS Type-C², active PFC, 88% average efficiency at 115V & 89% at 230Vac		N/A	N/A	
Internal Power Supply	N/A	280W active PFC Efficiency at 115Vac 80PLUS Platinum ertified 90/92/89% Efficient at 20/50/100% load Efficiency at 230Vac 80/50/100% load Efficiency at 230Vac 80/50/100% load Efficiency at 230Vac 80/50/100% load Which meet 80PLUS 60ld E80W active PFC Efficiency at 115Vac 80PLUS Gold certified 87/90/87% efficient at 20/50/100% load Efficiency at 115Vac 80PLUS Gold certified 87/90/87% efficient at 20/50/100% load Efficiency at 230Vac 80PLUS Gold certified 87/90/87% efficient at 20/50/100% load Efficiency at 230Vac 80PLUS Gold certified 87/90/87% efficient at 20/50/100% load Which meet 80PLUS 60ld Efficiency at 230Vac 90/92/89% at 20/50/100% load Which meet 80PLUS 60ld		280W active PFC, Efficiency at 115Vac 80PLUS Platinum certified 90/92/89% efficient at 20/50/100% load Efficiency at 230Vac 90/92/89% at 20/50/100% load Which meet 80PLUS Platinum	
Operating Voltage Range	90Vac~264Vac	90Vac~264Vac	90Vac~264Vac	90Vac~264Vac	
Rated Voltage Range	100Vac~240Vac	100Vac~240Vac	100Vac~240Vac	100Vac~240Vac	
Rated Line Frequency			50HZ~60HZ	50HZ~60HZ	
Operating Line Frequency	47HZ~63HZ	47HZ~63HZ	47HZ~63HZ	47HZ~63HZ	
Rated Input Current with Energy Efficient* Power Supply	90W≦1.7A 100W≦1.6A	280W Platinum≦3.3A 180W Gold ≦2.3A	180W Gold ≦2.3A 280W Platinum≦3.3A 400W Platinum≦5.2A	280W≦3.2A	
DC Output	+19.5V	+12V	+12V	+20V	
Current Leakage (NFPA 99: 2012)	of leakage current at 250 Vac with the ground wire disconnected, as required for Non-patient Electrical	current at 264 Vac with the ground wire	Less than 500 microamps of leakage current at 264 Vac with the ground wire disconnected, as required for Non-	Less than 500 microamps of leakage current at 264 Vac with the ground wire disconnected, as required for Non-	



Technical Specifications – Power

	Equipment used in a	patient Electrical	patient Electrical	patient Electrical
	patient care facility or	Appliances and	Appliances and	Appliances and
	that contact patients in	Equipment used in a	Equipment used in a	Equipment used in a
	normal use. Per section	patient care facility or	patient care facility or	patient care facility or
	10.3.5.1.	that contact patients in	that contact patients in	that contact patients in
	Less than 40 microamps	normal use. Per section	normal use. Per section	normal use. Per section
	of leakage current at 250	10.3.5.1.	10.3.5.1.	10.3.5.1.
		Less than 100		Less than 100
				microamps of leakage
	II		current at 264 Vac with	
			3	the ground wire intact
	Appliances and	with normal polarity, as		
	Equipment used in a	-	l -	required for Non-
	patient care facility or	patient Electrical	patient Electrical	patient Electrical
	that contact patients in	Appliances and		Appliances and
	normal use. Per section			Equipment used in a patient care facility or
	10.3.5.1.			
		that contact patients in that contact patients in		•
		normal use. Per section		
		10.3.5.1.	10.3.5.1.	10.3.5.1.
Power Supply Fan	N/A	50mm variable speed	70mm variable speed	N/A
Power cord length*	1m, 6.0 ft. (1.83 m)	6.0 ft. (1.83 m)	6.0 ft. (1.83 m)	6.0 ft. (1.83 m) 1,3
Dimensions	90W: 127 x 51 x 30 mm	165 x 95 x 73 mm	165 x 95 x 73 mm	90 x 130 x 26 mm
	100W: 136 x 60 x 22 mm			

^{1.} Power cord length will be varied from different type of cords start from 1.8m.

^{2.} The 100W USB Type-C power adapter is not certified for medical use. For medical environments, customers should use the conventional(barrel type) power adapter.

^{3.} The length of India power cord is 2.0m

Technical Specifications – Power

The power supply shall comply with harmonic input current requirements as detailed in EN61000-3-2 and JEIDA MITI standards. The harmonic input current requirements must be met under the following operating conditions:

Load Requirements: 50% and 100%

Input Voltage: 230Vac/50Hz.

For active power factor correction the power factor at 50% &100% loads shall be greater than 0.9 over the entire nominal input voltage range (100-127VAC and 200-240VAC).

Condition	Standard Efficiency	82/85/82%	85/88/85%	87/90/87%	90/92/89%	Input Voltage
10% of Rated Load	-	75%	81%	84%	86%	115Vac/60HZ
20% of Rated Load	-	82%	85%	87%	90%	115Vac/60HZ
50% of Rated Load	-	85%	88%	90%	92%	115Vac/60HZ
	PF>0.9	PF>0.9	PF>0.9	PF>0.9	PF>0.95	115Vac/60HZ
100% of Rated Load	70%	82%	85%	87%	89%	115Vac/60HZ
	PF>0.9	PF>0.9	PF>0.9	PF>0.9	PF>0.9	230Vac/50HZ



Technical Specifications – Weights and Dimensions

WEIGHTS & DIMENSIONS¹

<u>Mini</u>	<u>SFF</u>	<u>TWR</u>
6.97 x 7.13 x 1.35 in (177 x 181 x 34 mm)	11.95 x 12.13 x 3.94 in (303.5 x 308 x 100 mm)	6.1 x 12.13 x 13.27 in (155x 308 x 337 mm)
66.86 cu in (1.09 L)	570.57 cu in (9.35 L)	982 cu in (16.1 L)
2.64 lb (1.2 kg)	10 lb (4.55 kg)	12.3 lb (5.58 kg)
N/A	10.6 lb (4.81 kg)	15.4 lb (6.99 kg)
117 x 160 x 20 mm	151.7 x 199.8 x 38.2mm	N/A
Packaging 1: 18.9 x 4.1 x 9.4 in (481 x105 x 240 mm)	7.87 x 19.65 x 15.51 in (200 x 499 x 394 mm)	15.75 x 19.65 x 11.30 in (400 x 499 x 287 mm)
Packaging 2 ¹ : 19.6 x 5.2 x 9.3 in (498 x x132 x 235 mm)	MPP :7.87 x 19.65 x 15.51 in (200 x 499 x 394 mm)	MPP : 15.75 x 19.65 x 11.30 in (400 x 499 x 287 mm)
6.52 lb (2.97 kg)	13.02 lb (5.91 kg)	17.82 lb (8.09 kg)
MPP : 7.50 lb (3.40 kg)	MPP : 13.72 lb (6.23 kg)	MPP : 18.7 lb (8.9 kg)
Palletization 1: 22-units per layer 8 layers max 176 units per pallet 46.14 x 37.87 x 81.5 in (1172 x 962 x 2070 mm) (including pallet) Palletization 2: 10-units per layer 10 to 19 layers max depending on details of freight 100 or 190 units per pallet depending on details of freight 46.26 x 39.21 x 103.74 in,	6 units per layer 12 layers max 72 units per pallet (1200 x 1000 x 2494 mm) (include the pallet)	6-units per layer 8 layers max 48 per pallet 47.24 x 39.37 x 95.12 in, (1200 x 1000 x 2416 mm) (including pallet)
	6.97 x 7.13 x 1.35 in (177 x 181 x 34 mm) 66.86 cu in (1.09 L) 2.64 lb (1.2 kg) N/A 117 x 160 x 20 mm Packaging 1: 18.9 x 4.1 x 9.4 in (481 x105 x 240 mm) Packaging 2¹: 19.6 x 5.2 x 9.3 in (498 x x132 x 235 mm) 6.52 lb (2.97 kg) MPP: 7.50 lb (3.40 kg) Palletization 1: 22-units per layer 8 layers max 176 units per pallet 46.14 x 37.87 x 81.5 in (1172 x 962 x 2070 mm) (including pallet) Palletization 2: 10-units per layer 10 to 19 layers max depending on details of freight 100 or 190 units per pallet depending on details of freight 46.26 x 39.21 x 103.74 in,	1.95 x 12.13 x 3.94 in (303.5 x 308 x 100 mm) 66.86 cu in (1.09 L)

- 1. Only available on selected US, Brazil & Japan SKU. (HP ProDesk 4 Mini G1i Desktop AI PC)
- 2. Actual weight depends on configuration.
- 3. Packaging material used will vary by country
- 4. TWR/SFF standard system weight uses 1 HDD + 1 ODD + 1 DIMM configuration
- 5. The palletization is for single pack.
- 6. Palletization options depend on the factories.



Technical Specifications – Weights and Dimensions

ALL-IN-ONE DIMENSIONS¹

			Without Stand Fixed Height T ESA Cover Plate) degree		Range -5~23	Adjustable Height Stand (Tilt Angle Range -5~23 degree	
		cm/kg	inch/lb	cm/kg	inch/lb	cm/kg	inch/lb
	Width	539.6	21.2	539.6	21.2	539.6	21.2
	Length/Depth	85.7	3.4	210.7	8.3	210.7	8.3
Product	Height (include Webcam pop up)	347.4	13.7	431.9	17.0	511.9	20.2
	Weight	6.86	15.1	7.85	17.3	8.27	18.2
	Width	198	7.8	198	7.8	198	7.8
Da alsa as	Length/Depth	750	29.5	750	29.5	750	29.5
Package	Height	480	18.9	480	18.9	480	18.9
	Weight	11.61	25.6	12.6	27.8	13.02	28.7
	Width	1000	39.4	1000	39.4	1000	39.4
	Length/Depth	1200	47.2	1200	47.2	1200	47.2
Palletization	Height	2060	81.1	2060	81.1	2060	81.1
for Sea/Rail	Weight	339.58	748.6	367.3	809.8	379.06	835.7
	Qty / Layer	7	7	7	77		7
	Layers	4	1		4		4
Qty / Pallet via	Sea/Rail	2	8	2	28	2	.8
Qty / Pallet via	Air	2	1	2	21	2	:1

NOTE: Packaging material used will vary by country.

Package weight is based on EPE package.

Actual system weight will depend on the system configuration.



Miscellaneous Features

MISCELLANEOUS FEATURES

Management Features

- Advanced Configuration and Power Management Interface (ACPI). Allows the system to wake from a low power mode.
 Controls system power consumption, making it possible to place individual cards and peripherals in a low-power or powered-off state without affecting other elements of the system.
- Intel® Wired for Management support; industry wide initiative to make Intel® architecture based PCs, servers and mobile computers more inherently manageable out-of-the-box and over the network
- Dual State Power Button; acts as both an on/off button and a suspend-to-sleep button

Serviceability Features

- Dual colored power LED on front of computer to indicate either normal or fault condition
- Diagnostic LED Explanation Table:
 - Power LED will blink red 2 to 5 times, then blink white 2 or more times, then repeat (with beep tones for each blink initially):
 - 2 red + 2 white User must provide file for BIOS recovery (USB storage typically)
 - 2 red + 3 white User must enter a key sequence to proceed with recovery by policy
 - 2 red + 4 white BIOS recovery is in progress
 - 3 red + 2 white Memory could not be initialized
 - 3 red + 3 white Graphics adaptor could not be found
 - 3 red + 4 white Power supply failure / not connected
 - 3 red + 5 white Processor not installed
 - 3 red + 6 white Current processor does not support an enabled feature
 - 4 red + 2 white Processor has exceeded its temperature threshold / system thermal shutdown
 - 4 red + 3 white System internal temperature has exceeded its threshold
 - 5 red + 2 white System controller firmware is not valid
 - 5 red + 3 white System controller detected BIOS is not executing
 - 5 red + 4 white BIOS could not complete initialization / mainboard failure
 - 5 red + 5 white System controller rebooted the system after a health or recovery timer triggered
- HP PC Hardware Diagnostics UEFI:
 - This utility enables hardware level testing outside the operating system on many components. The diagnostics can be invoked by pressing F2 at POST, and is available as a download from HP Support
- System/Emergency ROM
- Flash ROM
- CMOS Battery Holder for easy replacement
- Flash Recovery with Video Configuration Record Software
- 1 Aux Power LED on System PCA
- Processor ILMSocket for easy Upgrade
- Over-Temp Warning on Screen (Requires IM Agents)
- DIMM Connectors for easy Upgrade
- Clear CMOS Button
- NIC LEDs (integrated) (Green & Amber)
- Dual Color Power bottom LED To Indicate Normal Operations and Fault Conditions
- Tool-less Hood Removal
- Front power switch
- System memory can be upgraded without removing the system board or any internal components
- Tool-less Hard Drive, memory & optical drive Removal (For MT, SFF, and DM only)
- Blue Pull Tabs, and Quick Release Latches for easy Identification



Miscellaneous Features

Additional Features	Description
Product Orientation	Microtower (MT) can be oriented in a tower (vertical) orientation. Small Form Factor (SFF) can be oriented as either a desktop (horizontal) or a tower (vertical) with optional vertical stand. Desktop Mini (DM) can be oriented as either a desktop (horizontal) or a tower (vertical) with optional vertical stand.
Boot Sectors Protection	MBR and GPT sectors of the hard drive are critical to booting the operating system. By saving the MBR or GPT data (depending on the how the OS was installed), the BIOS will be able to monitor for changes and allow the user to override them with the backup copy at boot-up.
Drive Protection System	DPS Access through F10 Setup during Boot
	A diagnostic hard drive self- test. It scans critical physical components and every sector of the hard drive for physical faults and then reports any faults to the user
	Running independently of the operating system, it can be accessed through a Windows-based diagnostics utility or through the computer's setup procedure. It produces an evaluation on whether the hard drive is the source of the problem and needs to be replaced
	The system expands on the Self-Monitoring, Analysis, and Reporting Technology (SMART), a continuously running systems diagnostic that alerts the user to certain types of failures
SMART Technology (Self-Monitoring, Analysis and Reporting Technology)	Allows hard drives to monitor their own health and to raise flags if imminent failures were predicted
SMART I - Drive Failure Prediction	Predicts failures before they occur. Tracks fault prediction and failure indication parameters such as re-allocated sector count, spin retry count, calibration retry count
SMART II - Off-Line Data Collection	By avoiding actual hard drive failures, SMART hard drives act as "insurance" against unplanned user downtime and potential data loss from hard drive failure
SMART III - Off-Line Read Scanning with Defect Reallocation	IOEDC: I/O Error Detection Circuitry
SMART IV - End-to-End CRC for hard drives	Detects errors in Read/Write buffers on HDD cache RAM



After Market Options

AFTER MARKET OPTIONS

Graphics Solutions	<u>Mini</u>	<u>SFF</u>	<u>TWR</u>	<u>AiO</u>	<u>Part Number</u>
NVIDIA RTX A400 4GB Graphics		X	X		AV8J3AA
AMD Radeon RX 6300 2GB GDDR6 DP+HDMI FH			X		7Y6P7AA
AMD Radeon RX 6300 2GB GDDR6 DP+HDMI LP		Х			803S9AA
Intel Arc A380 6GB GDDR6 FH PCIe x16 3DP+HDMI			X		9Q6G0AA
HP DisplayPort™ To HDMI True 4k Adapter	Х	Х	X	X	2JA63AA
HP HDMI Standard Cable Kit	Х	X	X	X	T6F94AA
HP HDMI to VGA Adapter	Х	Х	X	Х	H4F02AA
HP DisplayPort™ Cable Kit	Х	X	X	X	VN567AA
HP DisplayPort™ To VGA Adapter	Х	X	X	X	F7W97AA
HP DisplayPort™ To DVI-D Adapter	Х	X	X	X	F7W96AA
HP USB-C to DisplayPort Adapter G2	Х	Х	Х	X	8Y8Y1AA
HP USB-C to HDMI 2.0 Adapter	X	Х	Х	X	1WC36AA
HP USB-C to USB 3.0 Adapter	Х	Х	Х	Х	N2Z63AA
HP Single Mini Display Port Adapter to Display Port Adapter	x	<u>x</u>	<u>x</u>	<u>x</u>	2MY05AA
HP USB External DVDRW Drive	Х	Х	Х		F2B56AA

Desktop Mini Accessories	<u>Mini</u>	<u>SFF</u>	<u>TWR</u>	<u>AiO</u>	<u>Part Number</u>
HP Desktop Mini v4+ VESA Sleeve	X				99T54AA
HP Desktop Mini v4+ VESA Sleeve with Power Supply Holder	х				99T55AA
HP B250 PC Mounting Bracket	X				8RA46AA
HP B200 PC Mounting Bracket	X				762T5AA
HP B300 PC Mounting Bracket	X				2DW53AA
HP B300 PC Mounting Bracket with Power Supply Holder	х				7DB37AA
HP Desktop Mini Vertical Chassis Stand	X				G1K23AA
HP B550 PC Mounting Bracket	Х				16U00AA
HP B560 PC Mounting Bracket	X				763U8AA
HP Quick Release Bracket 2	Х				6KD15AA

AIO Accessories	<u>Mini</u>	<u>SFF</u>	<u>TWR</u>	<u>AiO</u>	<u>Part Number</u>
HP ProStudio 4 G1i DVD-Writer EXT ODD				Х	B6BS7AA
HP All-in-One G1i VESA Plate				Х	B6BS8AA



After Market Options

Data Storage Drives	<u>Mini</u>	<u>SFF</u>	<u>TWR</u>	<u>AiO</u>	<u>Part Number</u>
HP PCIe Gen 4 NVME TLC M.2 512GB SSD	X	Х	X	Х	406L8AA
HP PCIe Gen 4 NVME TLC M.2 1TB SSD	Х	Х	Х	Х	406L7AA
HP 1TB 7200rpm SATA 6Gb/s 3.5" Hard Drive		Х	X		QK555AA

Input Devices	<u>Mini</u>	<u>SFF</u>	<u>TWR</u>	<u>AiO</u>	<u>Part Number</u>
HP 125 G2 Wired Keyboard	X	Х	Х	Х	AY2Y7AA
HP 125 Wired Mouse	X	Х	Х	Х	265A9AA
HP 128 Laser Wired Mouse	Х	Х	X	Х	265D9AA
HP 320K G2 Wired Keyboard	X	Х	Х	Х	9SR37UT
HP Wired Desktop 320M Mouse	Х	Х	X	Х	9VA80AA
HP Wired Desktop 320MK Mouse and Keyboard G2	X	Х	Х	Х	9SR36UT
HP Business Slim v2 Smart Card USB Keyboard	Х	Х	X	Х	A71J9AA
HP 655 Wireless Keyboard and Mouse Combo G2	X	Х	Х	Х	4R009UT
HP 455 G2 Programmable WRLS USB Keyboard	Х	Х	Х	Х	B08ZDAA
HP 405 Multi-Device Wired Backlit Keyboard	Х	Х	Х	Х	7N7C1AA
HP 680 Comfort Dual-Mode Keyboard	X	Х	X	Х	8T6L8AA
HP 725 Multi-Device Rechargeable Wireless Keyboard	Х	Х	Х	Х	9T5B2AA
HP 725 Multi-Device Rechargeable Wireless Keyboard and Mouse Combo	х	X	Х	Х	9T5B0UT
HP 515 Ultra-Fast Rechargeable Wireless Mouse	X	Х	Х	Х	9C2F7AA

System Memory	<u>Mini</u>	<u>SFF</u>	<u>TWR</u>	<u>AiO</u>	<u>Part Number</u>
HP 8GB DDR5-5600 UDIMM		Х	X		A9TF0AAv
HP 16GB DDR5-5600 UDIMM		Х	X		A9TF1AA
HP 32GB DDR5-5600 UDIMM		Х	X		A9TF3AA
HP 8GB DDR5-5600 SODIMM	X			X	79U70AA
HP 16GB DDR5-5600 SODIMM	X			Х	79U71AA
HP 32GB DDR5-5600 SODIMM	Х			Х	79U72AA

Multimedia Devices	<u>Mini</u>	<u>SFF</u>	<u>TWR</u>	<u>AiO</u>	<u>Part Number</u>
HP S101 Speaker Bar	Х	X	X		5UU40AA
HP Z G3 Conferencing Speaker Bar wStand	X	X	X	Х	647Y2AA

Communication Devices	<u>Mini</u>	<u>SFF</u>	<u>TWR</u>	<u>AiO</u>	<u>Part Number</u>
Intel® Ethernet I226-T1 2.5GbE NIC		Х	Х		9P1U8AA



After Market Options

Security Devices	<u>Mini</u>	<u>SFF</u>	<u>TWR</u>	<u>AiO</u>	<u>Part Number</u>
HP Business PC Security Lock v3 Kit		X	X		3XJ17AA
HP Keyed Cable Lock 10mm	X	X	X	X	T1A62AA
HP Master Keyed Cable Lock 10mm	Х	X	X	X	T1A63AA
HP Combination Standard Cable Lock	X	X	X		TOY15AA
HP Essential Combination Lock	Х	Х	Х		TOY16AA

Stands and Mounting Accessories	<u>Mini</u>	<u>SFF</u>	<u>TWR</u>	<u>AiO</u>	<u>Part Number</u>
HP B250 PC Mounting Bracket	Х				8RA46AA
HP B300 PC Mounting Bracket	X				2DW53AA
HP B550 PC Mounting Bracket	Х				16U00AA
HP Quick Release Bracket 2	X			Х	6KD15AA
HP All-in-One G1i VESA Plate				Х	B6BT8AA
HP ProStudio 4 G1i DVD-Writer EXT ODD				Х	B6BS7AA

I/O Devices	<u>Mini</u>	<u>SFF</u>	<u>TWR</u>	<u>AiO</u>	<u>Part Number</u>
HP DisplayPort 2.1 Flex IO v3	Х	X	Х		B6BS8AA
HP HDMI 2.1 Flex IO v3	Х	X	X		B6BS9AA
HP USB-C 3.1 Gen2 15W Out Flex IO v3		X	Х		B6BT3AA
HP USB 3.1 Gen1 x2 Module FlexIO v2	Х	X	X		13L58AA
HP USB-C 3.1 Gen2 ALT 100W In Flex IO v3	X				B6BT4AA
HP VGA Flex IO v3	Х	X	Х		B6BT0AA
HP Serial Port Flex IO 2nd	Х				13L57AA
HP PCIe x1 Parallel Port Card		X	Х		N1M40AA
HP USB to Serial Port Adapter	Х	X	X	Х	J7B60AA
HP Serial Port Flex IO v3	Х	X	X		5B895AA
HP USB-C to DisplayPort Adapter G2	Х			X	8Y8Y1AA
HP Single Mini Display Port Adapter to Display Port Adapter		х	X		2MY05AA

NOTE: For more detail on HP I/O Devices please refer to the HP FLEX IO v3 Option Cards QuickSpecs: https://www8.hp.com/h20195/v2/GetDocument.aspx?docname=c06712909



© Copyright 2025 HP Development Company, L.P. The information contained herein is subject to change without notice. The only warranties for HP products are set forth in the express limited warranty statements accompanying such products. Nothing herein should be construed as constituting an additional warranty. HP shall not be liable for technical or editorial errors or omissions contained herein. Microsoft and Windows are registered trademarks or trademarks of Microsoft Corporation in the U.S. and/or other countries. Intel, Celeron, Core, Pentium are registered trademarks or trademarks of Intel® Corporation in the U.S. and/or other countries. Bluetooth® is a trademark of its proprietor, used by HP, Inc. under license. USB Type-C™ and USB-C™ are trademarks of USB Implementers Forum. NVIDIA, GeForce and NVS are trademarks and/or registered trademarks of NVIDIA Corporation in the U.S. and other countries. AMD and Radeon are trademarks of Advanced Micro Devices, Inc. ENERGY STAR is a registered trademark owned by the U.S. Environmental Protection Agency. DisplayPort™ and the DisplayPort™ logo are trademarks owned by the Video Electronics Standards Association (VESA®) in the United States and other countries.



Change Log

Date	Version History	Action	Description of Change
April 29, 2025	From v1 to v2	Correction	Wireless, Standard User Accessible Ports and call outs sections for AiO corrected
May 5, 2025	From v2 to v3	Correction	(2) PCI Express 3.0 x2 corrected to x1 in front call out section for TWR
June 10, 2025	From v3 to v4	Update	"Win 10 only" removed from Manageability in SW section / Max resolution display supported with native port added to graphics notes for Mini / HP Business Slim v2 Smart Card CCID USB Keyboard table specs added.
June 19, 2025	From v4 to v5	Update	AiO Environmental table values updated
June25, 2025	From v5 to v6	Correction	Post-consumer recycled plastic used in system percentage corrected for MINI-TWR's-AiO / External power supply data corrected for MINI
	From v6 to v7		
	From v7 to v8		
	From v8 to v9		
	From v9 to v10		
	From v10 to v11		
	From v11 to v12		
	From v12 to v13		
	From v13 to v14		
	From v14 to v15		
	From v15 to v16		
	From v16 to v17		
	From v17 to v18		
	From v18 to v19		
	From v19 to v20		
	From v20 to v21		
	From v21 to v22		
	From v22 to v23		

